

#### DEPARTMENT OF ELECTRONICS AND COMMUNICATION ENGINEERING

#### B. Tech- Electronics and Communication Engineering (Part Time) Curriculum and Syllabus 2013 Regulation

	I SEMESTER							
S.No	Sub code	Title of the Subject	L	Т	Р	С		
1	BMA13023	Mathematics -I for Electrical and Electronics Engineers	3	1	0	4		
2	BEE13004	Circuit Theory	3	1	0	4		
3	BEC13005	Solid State Devices	3	0	0	3		
4	BEE13005	Electromagnetic Field Theory	3	1	0	4		
	•	Total	12	3	0	15		

	II SEMESTER								
S.No	Sub code	Title of the Subject	L	Т	Р	С			
1	BMA13026	Mathematics -II for Electrical and Electronics Engineers	3	1	0	4			
2	BEC13006	Electronic Circuits	3	0	0	3			
3	BEE13008	Electrical Machines	3	0	0	3			
4	BEE13009	Networks and Systems	3	1	0	4			
5	BEC13L01	Electronic Devices and Circuits Lab	0	0	3	1			
	•	Total	12	2	3	15			

	III SEMESTER							
S.No	Sub code	Title of the Subject	L	Т	Р	С		
1	BEC13007	Digital Electronics	3	1	0	4		
2	BMA13011	Probability & Random Process	3	1	0	4		
3	BCS13032	Data Structures and Algorithms	3	1	0	4		
4	BEC13011	Transmission Lines & Waveguides	3	1	0	4		
5	BCS13L22	Data Structure Using C++ Lab	0	0	3	1		
		Total	12	4	3	17		

	IV SEMESTER							
S.No	Sub code	Title of the Subject	L	Т	Р	С		
1	BEC13009	Microprocessor and Microcontroller	3	0	0	3		
2	BEC13012	Communication Systems	3	0	0	3		
3	BEE13033	Control Systems	3	1	0	4		
4	BEC13010	Linear Integrated Circuits	3	0	0	3		
5	BEC13L13	Digital & Microprocessor Lab	0	0	3	1		
		Total	12	1	3	14		



## DEPARTMENT OF ELECTRONICS AND COMMUNICATION ENGINEERING

	V SEMESTER								
S.No	Sub code	Title of the Subject	L	Т	Р	С			
1	BMG13007	Management Concepts and Organizational Behavior	3	0	0	3			
2	BEC13013	Digital Signal Processing	3	1	0	4			
3	BEC13014	Digital Communication	3	1	0	4			
4	BEC13016	Antennas & Wave Propagation	3	1	0	4			
5	BEC13L06	Communication Lab-I	0	0	3	1			
	I	Total	12	3	3	16			

VI SEMESTER								
S.No	Sub code	Title of the Subject	L	Т	P	С		
1	BEC13019	Microwave Engineering	3	0	0	3		
2	BEC13020	Introduction to VLSI Design & Embedded Systems	3	1	0	4		
3	BCS13034	Computer Networks	3	0	0	3		
4	BEC13021	Cellular Mobile Communication	3	0	0	3		
5	BEC13L08	Communication Lab-II	0	0	3	1		
		Total	12	1	3	14		

		VII SEMESTER				
S.No	Sub code	Subject Name	L	Т	Р	С
1	BEC13018	Optical communication	3	1	0	4
2	BEC13EXX	Elective-I	3	0	0	3
3	BEC13EXX	Elective-II	3	0	0	3
4	BEC13L12	Project	0	0	12	4
		Tota	1 9	1	12	14

Total Credits (From I Semester to VII Semester): 105



## DEPARTMENT OF ELECTRONICS AND COMMUNICATION ENGINEERING

LIST OF ELECTIVES							
S. No	Sub. Code	Title of the Subject	L	T	Р	C	
1	BEC13E01	Biomedical Instrumentation	3	0	0	3	
2	BEC13E02	Digital Image Processing	3	0	0	3	
3	BEC13E03	Radar and Navigational Aids	3	0	0	3	
4	BEC13E04	Satellite Communication	3	0	0	3	
5	BEC13E05	Pattern Recognition	3	0	0	3	
6	BEE13E31	Electromagnetic Interference & Compatibility In System Design	3	0	0	3	
7	BEC13E06	Neural networks and its Applications	3	0	0	3	
8	BEC13E07	Device Modeling	3	0	0	3	
9	BCS13E46	Real Time Operating Systems	3	0	0	3	
10	BEC13E08	Advanced Microprocessors	3	0	0	3	
11	BEC13E09	Bio-Signal Processing	3	0	0	3	
12	BEC13E10	Television & Video Engineering	3	0	0	3	
13	BCS13E47	Operating Systems	3	0	0	3	
14	BEE13E32	Power Electronics	3	0	0	3	
15	BITI3004	Visual Programming	3	0	0	3	
16	BCS13E48	Database Management Systems	3	0	0	3	
17	BMG13E11	Total Quality Management	3	0	0	3	
18	BMG13EXX	Disaster Management	3	0	0	3	
19	BEC13E11	Cryptography and Network Security	3	0	0	3	

#### B.Tech- Electronics and Communication Engineering (Part Time) 2013 Regulation

## Dr.M.G.R. EDUCATIONAL AND RESEARCH INSTITUTE UNIVERSITY (Decl. U/S 3 of the UGC Act 1956) (Decl. U/s. 3 of UGC Act 1956) DEPARTMENT OF ELECTRONICS AND COMMUNICATION ENGINEERING

#### BMA13023 MATHEMATICS -I FOR ELECTRICAL AND ELECTRONICS ENGINEERS

#### **OBJECTIVES**

UNIT-I

To study the various transformations and series approximations and transform applications

Characteristics Equation - Eigen values and Vector of a Real Matrix - Cayley-Hamilton Theorem-Orthogonal reduction of a symmetric to Diagoanl form -Orthogonal matrices -redution of quadratic form to Canouical form by orthogonal transformation -Application.

Binomial, Exponential Logarithmic series-problems of summation, approximation and Co-Efficient.

#### UNIT-III

**UNIT-IV** 

UNIT V

**UNIT-II** 

Expansions of Sin n $\theta$ , Cos n $\theta$  powers of Sin n $\theta$  & Cos n $\theta$ -Expansion of Sin n $\theta$ , Cos n $\theta$  in terms of Sines and Cosines of Multiples of  $\theta$  function into real and imaginary parts.

Functions of two Variables - Partial Derivatives - Total Differential-Differentiation of implict function - taylor's expansion - Maxima and Minima by Langrange's method of undermined multipliers-Jacobians-Differentiation under integral sign.

Transforms of simple functions - Basic operational properties- Transforms of Derivative and integrals-Initials and Final value theorems - Inverse Transforms - Convolution Theorem - periodic Function - Application of Laplace Transform for solving linear ordinary equations of first order with constant co-efficient.

#### **REFERENCES:**

- 1. E. Kreyszig, "Advanced Engineering Mathematics", 8th Edition, john Wiley and sons .Asia Pvt. Ltd. 2001.
- 2. T. Veerarajan, "Engineering Mathematics", Revised Edition, Tata Mcgraw Hill Publishing 1999.



12 Hrs

0 4

3 1

12 Hrs

12 Hrs

# 12 Hrs

#### Total No. of Hrs: 60

#### DEPARTMENT OF ELECTRONICS AND COMMUNICATION ENGINEERING

# **BEE13004**

#### **OBJECTIVES**

 $\geq$ To expose both theoretical and practical knowledge in basis circuit concepts, circuit modeling, methods of circuits analysis in time domain and frequency domain for solving simple and multidimensional circuits including coupled circuits and 3 phase circuits.

#### **UNIT-I: BASIC CIRCUIT CONCEPTS**

V-I Relationships Of R, L And C - Independent Sources - Dependent Sources - Kirchoff's Laws - Simple Resistive Circuits - Network Reduction - Voltage Division - Current Division - Source Transformation. Formation of Matrix Equations and Analysis Using Mesh-Current and Node-Voltage Methods.

#### **UNIT-II: AC FUNDAMENTALS**

AC Quantity, Phasor Representation – Analysis of Simple Series and Parallel Circuits – Power and Power Factor – Analysis Mesh Current and Node Voltage Methods - Series Resonance and Parallel Resonance

#### **UNIT-III: NETWORK THEOREMS AND APPLICATIONS**

Superposition Theorem - Thevenin's Theorem - Norton's Theorem - Maximum Power Transfer Theorem -Reciprocity Theorem - Compensation Theorem - Substitution Theorem - Millman's Theorem and Tellegen's Theorem with Applications.

#### **UNIT-IV: THREE PHASE CIRCUITS**

Three Phase Systems - Phase Sequence - Solution of Three Phase Balanced Circuits - Solution of Three Phase Unbalanced Circuits - Power Measurement and Two Watt Meter Method

#### **UNIT-V: COUPLED CIRCUITS**

Mutual Inductance - Coefficient Of Coupling - Ideal Transformer - Analysis Of Multi Winding Couple Circuits -Single & Double Tuned Circuits – Critical Coupling.

#### **TEXT BOOKS:**

- 1. Bruce Carlson, "Circuits: Engineering Concepts and Analysis of Linear Electric Circuits", Thomson Learning, 1st Edition, 2002.
- 2. Artice.M. Davis, "Linear Circuits Analysis", Thomson Learning 2002
- 3. Sudhakar, A. and Shyam Mohan S.P. "Circuits and Network Analysis and Synthesis", Tata McGraw Hill Publishing Co. Ltd., New Delhi, 1994.

#### **REFERENCES:**

- 1. Hyatt, W.H. Jr and Kimmerly, J.E., "Engineering Circuits Analysis", McGraw Hill International Editions, 1993.
- Edminister, J.A., "Theory and Problems of Electric Circuits", Schaum's Outline Series McGraw Hill 2. Book Company, 2nd Edition, 1983.
- 3. Paranjothi S.R., "Electric Circuit Analysis", New Age International Ltd., Delhi, 2nd Edition, 2000.

#### 12 Hrs

12 Hrs

12 Hrs

12 Hrs

**TOTAL NO. OF HRS: 60** 

# STRIVE TO EXCEL

**CIRCUIT THEORY** 3

1 0

**12 Hrs** 

4

#### Dr.M.G.R. EDUCATIONAL AND RESEARCH INSTITUTE UNIVERSITY (Decl. U/S 3 of the UGC Act 1956) (Decl. U/S. 3 of UGC Act 1956) DEPARTMENT OF ELECTRONICS AND COMMUNICATION ENGINEERING

#### BEC13005 OBJECTIVES

- > To learn crystal structures of elements used for fabrication of semiconductor devices.
- > To study energy band structure of semiconductor devices.
- > To understand fermi levels, movement of charge carriers, Diffusion current and Drift current.
- To study behavior of semiconductor junction under different biasing conditions. Fabrication of different Semiconductor devices, Varactor diode, Zener diode, Schottky diode, BJT, MOSFET, etc.

SOLID STATE DEVICES

#### **UNIT: I SEMICONDUCTOR DIODES**

Theory of PN Junction Diode – VI characteristics – Static and Dynamic Resistance – Effect of Temperature on Diodes – Space Charge and Diffusion Capacitance - Zener Diode – Avalanche and Zener Break Down Mechanisms – Zener Diode as a Voltage Regulator.

#### UNIT: II BJT & BIASING

Principles of Transistor Action – Current Components – Cut Off, Active & Saturation Region – I/P & O/P characteristics CE, CB and CC. Small Signal Large Signal ' $\beta$ ', Break Down & Switching Characteristics – Transistor Biasing – Bias Stabilization – Bias Compensation – Thermal Runaway – Design with Heat Sink.

#### UNIT: III FET & MOSFET

Construction Feature & Working Principles of JFET, MOSFET Depletion and Enhancement Mode, Biasing of FET, and MOSFETS, Transmission Gate using CMOS.

#### **UNIT: IV POWER DEVICES**

Charge Transfer Device, UJT, SCR, Diac, Triac, GTO and Introduction to Gallium Arsenide Devices, Device Technology, Planer Process, Diffusion, Ion Implantation and Vapour Deposition, Additive and Subtractive Sequences, Process Sequence for Bipolar, NMOS and CMOS Integrated Circuits

#### UNIT: V SMALL SIGNAL MODEL

Small Signal Model of Transistor- Analysis of Amplifiers using Small Signal Model. Common Emitter, Common Base, Common Collector, Common Source, Common Drain, Common Gate, Multistage Amplifiers.

#### Total No of Hrs: 45

#### TEXT BOOKS:

- 1. Nandita Das Gupta, Amitava Das Gupta, "Semiconductor Devices", Prentice Hall of India, 2005
- 2. Sedra and Smith, "Microelectronic Circuits" Oxford University Press, 2004
- 3. Mohammed Gausi and Spencer, "Introduction to Electronics Circuit Design", Pearson Education, 2004

#### **REFERENCES:**

1. Boylestad, Robert. L and Nashelsky Louis ," *Electronic Devices and Circuit theory*" Prentice Hall of India,6th Edition, 2001

- 2. William & Harris, "Electronic Devices and Circuits", Tata McGraw Hill International Editions, 2000
- 3. Millman Halkias, "Electron Devices", Tata McGraw Hill, 2000



## 9 Hrs

9 Hrs

0 3

3 0

#### 9 Hrs

#### 9 Hrs

ELECTROMAGNETIC FIELD THEORY

DEPARTMENT OF ELECTRONICS AND COMMUNICATION ENGINEERING

#### **BEE13005 OBJECTIVES**

#### > To analyze fields potentials due to static changes

- > To evaluate static magnetic fields
- > To understand how materials affect electric and magnetic fields
- > To understand the relation between the fields under time varying situations
- To understand principles of propagation of uniform plane waves.  $\triangleright$

#### **UNIT-I INTRODUCTION**

Sources and Effects of Electromagnetic Fields – Vector Fields – Co-Ordinate Systems-Rectangular, Cylindrical, & Spherical Coordinate Systems-Expressions for Grad, Div, Curl in Cylindrical & Spherical Coordinates.

#### UNIT – II **ELECTROSTATICS**

The Field Concept - Sources Of Electromagnetic Fields, Changes - Columb's Law - Electric Field Intensity -Electric Flux - Gauss's Law - Potential - Boundary Value Problems - Laplace And Poisson's Equations -Electrostatic Energy – Dielectrics – Capacitance.

#### UNIT-III MAGNETOSTATICS

Lorentz Law Of Force, Magnetic Field Intensity - Biot-Savart Law - Ampere's Law - Magnetic Field Due To Straight Conductors, Circular Loop, Infinite Sheet Of Current –Magnetic Flux Density (B) – B In Free Space, Conductor, Magnetic Materials - Magnetization - Magnetic Field In Multiple Media - Boundary Conditions - Scalar And Vector Potential – Magnetic Force – Torque – Inductance – Energy Density – Magnetic circuits.

#### **UNIT-IV** ELECROMAGNETIC FIELDS

Faraday's Laws, Induced Emf - Transformer And Motional Emf - Forces And Energy In quasi-Stationary Electromagnetic Fields - Maxwell's Equations (Differential And Integral forms) - Displacement Current - Relation Between Field Theory And Circuit Theory.

#### **UNIT-V ELECTROMAGNETIC WAVES**

Generation - Electro Magnetic Wave Equations - Wave Parameters; Velocity, Intrinsic Impedance, Propagation Constant - Waves In Free Space, Loss And Lossless Dielectrics, Conductors-Skin Depth, Poynting Vector - Plane Wave Reflection And Refraction - Transmission Lines - Line Equations - Input Impedances - Standing Wave Ratio And Power. Total no. of Hours: 60

#### **TEXT BOOKS:**

- 1. Mathew N. O. SADIKU, "Elements of Electromagnetics", Oxford University Press Inc. First India edition, 2007
- 2. William H. Hayt & John A. Buck, "Engineering Electromagnetics", Tata Mc-Graw-Hill 7th Edition 2005. **REFERENCES:** 
  - 1. John D Kraus, "Electromagnetics", Tata McGraw Hill Book Co., New York, Third Edition, 1989.
  - 2. Joseph A Edminister, "Theory and Problems of Electro Magnetics", Schaum's Outline Series, Tata McGraw Hill book company New York, 1986.
  - 3. David J Griffith, "Introduction to Electrodynamics", Prentice Hall of India Pvt. Ltd, New Delhi, Second Edition, 1997.
  - 4. Richard E. Dubroff, S.V. Marshall, G.G. Skitek, "Electromagnetic Concepts and Applications", Prentice Hall of India Pvt. Ltd., New Delhi, Fourth Edition, 1996.

# 12 Hrs

12 Hrs

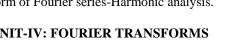
## 12 Hrs

## 12 Hrs

# 12 Hrs



#### 3 1 0 4



Transforms of Simple Functions-Convolution Theorem –Parseval's Identity.

Formulation -Solution of Standard type-First order differential equation and Lagrange's linear equation - Linear partial differential equations of second and higher order with constant coefficients.

## **TEXT BOOKS:**

1. E. Kreyszig, "Advanced Engineering Mathematics" (8th ed)- John Wiley and Sons (Asia) Pvt. Ltd., Singapore (2001).

2. Grewal.B.S., "Higher Engineering Mathematics", Khanna Publications, New Delhi

3. Manivachagam, K., Vittal, P.R., "Engineering Mathematics", 2001, Mangayar Publications, Chennai.

#### **REFERENCES:**

1. Kandasamy, K.Thilagavathy and K.Gunavathy, "Engineering Mathematics" Vol.II & III (4th Revised ed.) S.Chand & Co., Publishers, New Delhi, 2000.

2. S.Narayanan, T.K. Manikavachagam Pillai, and G. Ramanaiah, "Advanced Mathematics for Engineering Students - Vol. I", 2nd Edition, S. Viswanathan, Printers and Publishers, 1992.

3. M.K Venkataraman, "Engineering Mathematics - Vol.III A & B", National Publishing, Chennai, 13rd Edition, 1998.

**OBJECTIVES** 

> To study the concept of Fourier series, transform, vector calculus and partial differential equations

BMA13026 MATHEMATICS -II FOR ELECTRICAL AND ELECTRONICS ENGINEERS

#### **UNIT-I: MULTIPLE INTEGRALS**

Double integration in Cartesian and Polar Co-ordinates - Change of Order of integration-Double integral - Triple in Cartesian Co-ordinates - Spherical Polar Co-ordinates - Change of variables - Applications.

#### **UNIT-II: VECTOR CALCULUS**

Scalar and Vector functions - Differentiation - Gradient, Divergence and Curl - Directional Derivatives -Irrotational and Solenoidal fields - Line, Surface and Volume integrals - Green's, Gauss divergence and stoke's theorems - Verification and Applications.

#### **UNIT-III: FOURIER SERIES**

Dirichlet's conditions - General Fourier Series -Half range sine and cosine series - Parseval's identity-Complex form of Fourier series-Harmonic analysis.

#### **UNIT-IV: FOURIER TRANSFORMS**

Statement of Fourier integral Theorem-Fourier transforms pairs-Fourier sine & cosine Transforms-Properties-

#### **UNIT-V: PARTIAL DIFFERENTIAL EQUATION**

# Dr.M.G.R. EDUCATIONAL AND RESEARCH INSTITUTE UNIVERSITY (Decl. U/S 3 of the UGC Act 1956) (Decl. U/s. 3 of UGC Act 1956)

DEPARTMENT OF ELECTRONICS AND COMMUNICATION ENGINEERING



12 Hrs

12 Hrs

3104

12 Hrs

#### 12 Hrs

**Total No. of Hours: 60** 



#### DEPARTMENT OF ELECTRONICS AND COMMUNICATION ENGINEERING

**ELECTRONIC CIRCUITS BEC13006** 3 3 0 0

#### **OBJECTIVES**

- $\geq$ On completion of this course the student will understand
- $\geq$ The methods of biasing transistors and Design of simple amplifier circuits
- $\geq$ Method of calculating cutoff frequencies and to determine bandwidth
- Design of power amplifiers and heat sinks

#### **RECTIFIER & POWER SUPPLY** UNIT I:

Half & Full Wave Rectifies – Filters – Shunt, Inductor, LC Section & Ripple Factor,  $\pi$  Calculation for C, L and LC Filters - Voltage Regulators - Zener - Series Voltage Regulator - Shunt Voltage Regulator - SMPS- IC Voltage Regulators.

#### UNIT II: AMPLIFIERS

Amplifiers - Frequency Response of RC Coupled Amplifiers - Frequency Response of Emitter follower, Gain Band Width Product - FET - Amplifier at Low and High Frequency Cascaded Amplifiers

#### UNIT III: FEED BACK AMPLIFIER & OSCILLATORS

Four Basic Type of Feedback – Effect of Feedback on Amplifier Performance-Examples of Different types of Feedback Amplifiers-Voltage Series & Shunt Feedback, Current Series & Shunt Feedback - Condition for Oscillation Barkhaushen Criteria - LC Oscillators - Hartley & Colpitts - RC Oscillators - Wein Bridge, RC Phase Shift Crystal Oscillator.

#### UNIT IV: MULTIVIBRATORS

Collector Coupled & Emitter Coupled Astable Multivibrator, - Mono Stable, Bistable Multivibrator - Triggering Methods - Storage Delay and Calculation of Switching Time - Schmitt Trigger Circuits, Speed up Capacitor in Switching -UJT based Relaxation Oscillator.

#### **UNIT V: POWER AMPLIFIER**

Classification - Class A, B, C & AB, Class B-push pull - Class B Complimentary, Symmetry, Class S, and Power sections Classifications, Efficiency, Distortion in Amplifiers-Tuned Amplifiers.

#### Total No. of Hrs: 45

#### **TEXT BOOKS:**

1. Mohammed. H. Rashid, "Micro Electronic Circuits, Analysis and Design", Thomson Learning

2. David. A. Bell, "Solid state Pulse Circuits", Prentice Hall India, 4th Edition, 2000.

#### **REFERENCES:**

1. Millman Taub, "H Pulse Digital & Switching waveform", Tata McGraw Hill International, 2001

2. Jacob Millman, Cristas C. Halkias," Integrated Electronics", Tata McGraw Hill., Edition 1991.

# 9 Hrs

9 Hrs

9 Hrs

#### 9 Hrs

#### DEPARTMENT OF ELECTRONICS AND COMMUNICATION ENGINEERING

> Constructional details, principle of operation, performance, starters and testing of D.C. machines.

- > Constructional details, principle of operation and performance of transformers.
- > Constructional details, principle of operation and performance of induction motors.

**ELECTRICAL MACHINES** 

Constructional details and principle of operation of alternators and special machines.

#### **UNIT-I: D.C MACHINES**

Constructional Details- Emf And Torque – Circuit Model – Methods Of Excitation – Characteristics Of Generators – Characteristics Of Motors – Starting And Speed Control Methods – Testing And Efficiency – Losses In D.C Machines – Applications

#### **UNIT-II: TRANSFORMERS**

Constructional Details - Principle of Operation – EMF Equation – Equivalent Circuit - Losses and Efficiency - Voltage Regulation – Auto Transformers – Three Phase Transformers – Constructional Details – Types of Connections.

#### **UNIT-III: INDUCTION MOTORS**

Construction Details - Types – Principle of Operation – Torque Equation - Equivalent Circuit – Characteristics - Performance Calculations – Starting Methods – Speed Control Methods.

#### **UNIT-IV: SYNCHRONOUS MACHINES**

Construction of Synchronous machines – Classification - Induced EMF Equation – Voltage Regulation – EMF Method – Parallel Operation. Synchronous Motor – Principles of Operation – Methods of Starting – Hunting – Effect of Change of Excitation of a Synchronous Motor.

#### UNIT-V: SINGLE PHASE INDUCTION MOTORS & SPECIAL MACHINES

Single Phase Induction Motors – Construction & Principles of Working – Types. Universal Motor – Reluctance Motor – Stepper Motor – Two-Phase Servo Motor - Tachogenerator - Linear Induction Motor. (Qualitative Treatment)

#### TEXT BOOKS:

- 1. Mulukutla. S. Sarma, "Electric Machines, Stead state theory and dynamic Performance", 2nd Edition Thomson Learning 1997
- 2. S.K Bhattacharya, "Electrical Machines", 3rd Edition, Tata McGraw Hill Publications 2008.

#### **REFERENCES:**

- 1. I.J. Nagrath & D.P. Kothari, "Electrical Machines", Tata McGraw Hill Publications, Second Edition 1997.
- 2. Nasar S.A, "Electrical Machines & Power Systems", TMH Publications
- 3. I McKenzie Smith ,"*Hughes Electrical Technology*", Revised Low price Edition, Pearson Education, Seventh edition.
- 4. Irving I.Kosow, "Electric Machinery and Transformers", PHI, Second Edition, 2001.

9 Hrs

9 Hrs

#### Total No. of Hrs: 45

9 Hrs

9 Hrs

## 9 Hrs Reluctar

# de Loss Huber

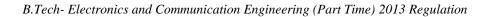
**BEE13008** 

**OBJECTIVES** 

0 3

3

0



DEPARTMENT OF ELECTRONICS AND COMMUNICATION ENGINEERING

> The student should obtain equations to solve circuits in steady and in transitory state through the

3

1

0 4

To understand port parameters for two port network.
 To understand filter response and characteristics.
 UNIT: I TRANSIENT ANALYSIS 12

Transient Concepts-Behavior Of Circuit Elements Under Switching Conditions and Their Representation-Forced and Free Response of RL, RC And RLC Circuits with D.C. And Sinusoidal Excitations Using Laplace Transform Method – Natural Frequency and Damping Factor.

#### UNIT: II TWO PORT NETWORKS

Characterization of Two Port Networks in Terms of Z, Y, H and T Parameters – Networks Equivalents – Relations Between Network Parameters – Analysis of T, Ladder, Bridged–T and Lattice Networks – Transfer Function of Terminated Two Port Networks.

#### UNIT: III S -DOMAIN ANALYSIS & NETWORK SYNTHESIS

NETWORKS AND SYSTEMS

application of mathematical and software tools.

S - Domain Network – Driving Point and Transfer Impedances and Their Properties – Transform Network Analysis – Concept of Complex Frequency - Poles and Zeros of Network functions – Time Domain Response from Pole-Zero Plot. Realizability of One Port Network – Hurwitz Polynomials and Properties – Positive Real Functions and properties – Synthesis of RL, RC and LC one Port Networks.

#### UNIT: IV FILTERS & ATTENUATORS

Classification of Filters - Filter networks - Design of Constant K, M–Derived and Composite filters. Analysis of T,  $\pi$ , Lattice, Bridged-T, and L type attenuators.

#### UNIT: V SYSTEMS AND THEIR REPRESENTATION

Basic Elements in Control Systems – Open And Closed Loop Systems – Electrical Analogy of Mechanical and Thermal Systems – Transfer Function – Block Diagram Reduction Techniques – Signal Flow Graphs.

#### Total No. of Hours: 60

#### **TEXT BOOKS:**

- 1. Sudhakar. A., and Shyammohan, "Circuits and Networks Analysis and Synthesis" Tata McGraw Hill Publishing Co.Ltd. New Delhi, 3rd Edition 1994.
- 2. Kuo F.F., "Network Analysis and Synthesis", Wiley International Edition, Second Edition, 1966.

#### **REFERENCES:**

- 1. Van Valkenburg, M.E., "Network Analysis", Prentice Hall of India Private Ltd., New Delhi, Third Edition, 1974.
- 2. Roy Choudhury, "Networks and Systems", New Age International Ltd, 1992.

12 Hrs

# 12 Hrs

12 Hrs

## 12 Hrs

# 12 Hrs

A CHARACTER TO EXCEL

**BEE13009** 

**OBJECTIVES** 

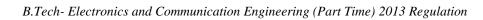


#### Dr.M.G.R. EDUCATIONAL AND RESEARCH INSTITUTE UNIVERSITY (Decl. U/S 3 of the UGC Act 1956) (Decl. U/S. 3 of UGC Act 1956) DEPARTMENT OF ELECTRONICS AND COMMUNICATION ENGINEERING

## BEC13L01 ELECTRONIC DEVICES & CIRCUITS LAB 0 0 3 1

#### **OBJECTIVES**

- > To learn the voltage current characteristics of solid state devices like diodes and transistors
- > To learn the characteristics of feedback amplifiers, oscillators and power amplifiers
- 1. VERIFICATION OF SUPERPOSITION THEOREM, MPT, THEVENIN
- 2. CHARACTERISTICS OF P-N JUNCTION & ZENER DIODE
- 3. I/P & O/P OF CHARACTERISTICS OF BJT
- 4. CHARACTERISTICS OF JFET; FINDING B OF THE TRANSISTOR AND FIXED BIASING
- 5. BIASING OF TRANSISTOR IN CE MODE; BJT AMPLIFIER DESIGN CE MODE
- 6. BJT AMPLIFIER CB MODE AND CC MODE; JFET C.S. AMPLIFIER
- 7. UJT CHARACTERISTICS; SCR CHARACTERISTICS
- 8. MOSFET CHARACTERISTICS; STUDY OF RESONANT CIRCUITS
- 9. MULTI VIBRATORS, MONOSTABLE, ASTABLE, BISTABLE
- 10. VOLTAGE REGULATOR
- 11. SCHMITT TRIGGER
- 12. RECTIFIERS HALF WAVE, FULL WAVE WITH FILTER.
- 13. RC COUPLED AMPLIFIER.



## DEPARTMENT OF ELECTRONICS AND COMMUNICATION ENGINEERING

#### BEC13007

#### **OBJECTIVES**

- > To introduce number systems and codes.
- > To introduce basic postulates of Boolean algebra and shows the correlation between Boolean expressions.

**DIGITAL ELECTRONICS** 

- > To introduce the methods for simplifying Boolean expressions.
- > To outline the formal procedures for the analysis and design of combinational circuits and sequential circuits.

#### UNIT I: NUMBER SYSTEMS

Review of Binary, Octal And Hexadecimal Number Systems – Conversions; Binary Arithmetic – Signed Magnitude form – 1's, 2's Complement Representation. Codes: - BCD, Excess-3, Grey Codes, ASCII Codes, Error Detecting Codes (hamming code)-Applications of Error Detecting Codes.

#### UNIT II: BOOLEAN ALGEBRA

Boolean Algebra – De Morgan's Law - Simplifications of Boolean Expression – Sum of Products and Product of Sums – Karnaugh Map(up to 5 variables) – Quince McClusky Method of Simplification (Including Don't care conditions)

#### UNIT III: COMBINATIONAL LOGIC

Logic gates – AND, OR, NOT, NOR, NAND and EX-OR – Combinational Logic- Arithmetic Circuits – Half adder – Full adder, Half Subtractor - Decimal Adder – Excess 3 Adder – Code Converters – Multiplexer – Demultiplexer-Encoder – Decoder – Design of General Combinational Logic Circuit. PAL, PLA and FPGA.

#### UNIT IV: SEQUENTIAL LOGIC DESIGN

Building Blocks Of Sequential Logic-Rs, JK, Master-Slave, D And T Flip-Flop, Asynchronous And Synchronous Counters - Binary And BCD Counters - Shift Registers –Basic Models Of Sequential Machines – Concept Of State Diagram - State Table – State Reduction - Design And Implementation Of Synchronous Sequential Circuits .

#### UNIT-V LOGIC FAMILIES

Characteristics Of RTL, DTL, TTL, Families – Schottky, Clamped TTL, ECL, IIL – Mos Inverters – Complementary MOS Inverters. IC Based Full Adder, IC Based Magnitude Comparator.

#### Total No. of Hrs: 60

#### TEXT BOOKS:

- 1. Charles H. Roth, "Fundamentals of Logic Design", Thompson Learning ,5th Edition.
- 2. John. M. Yarbrough, "Digital Logic: Application and design", Thomson Learning

#### **REFERENCES:**

- 1. FLOYD:" Digital Fundamentals", 10th Edition Universal Book Stall, New Delhi. 1993,.
- 2. Morris Mano, "Digital Electronics and Design", Prentice Hall of India, 2000

# 12 Hrs

12 Hrs

# 12 Hrs

15 Hrs

#### 9 Hrs

0 4

3 1





#### Dr.M.G.R. EDUCATIONAL AND RESEARCH INSTITUTE UNIVERSITY (Decl. U/S 3 of the UGC Act 1956) (Decl. U/S. 3 of UGC Act 1956)

#### DEPARTMENT OF ELECTRONICS AND COMMUNICATION ENGINEERING

BMA13011 OBJECTIV	PROBABILITY AND RANDOM PROCESS ES	3	1	0	4
$\triangleright$	Have a fundamental knowledge of the basic probability concepts.				
$\succ$	Have a well – founded knowledge of standard distributions which can describ	e re	al lif	e ph	enomena.
$\blacktriangleright$	Acquire skills in handling situations involving more than one random variable random variables.	e and	l fun	iction	ns of
$\succ$	Understand and characterize phenomena which evolve with respect to time in	pro	babi	listic	manner.
$\succ$	Be able to analyze the response of random inputs to linear time invariant syste	ems.			
UNIT – I					12Hrs
	ility concepts – Baye's Theorem – Random Variables – Moments, Moment Ge Inequality – Functions of Random variables – Marginal and Conditional Distri		-		ctions –
UNIT – II	inequality Tunctions of Random variables. Marginal and Conditional Dist	Iout	10113		12Hrs
	inal, Poisson, Geometric, Negative Binomial, Exponential, Gamma, Weibull, N	Jorn	nal D	Distri	
Central limit	Theorem				
UNIT – III					12Hrs
	fication of Random Process - Markov Chains - Markov Process - Ergodic Pro	cess	s – P	oisso	on Process
– Birth and I	Death Process and Binominal Process				
UNIT – IV					12Hrs
	Correlation – Auto Covariance – Cross correlation – Cross Covariance – Statio	nary	Pro	cess	
UNIT – V					12Hrs
	ral Density – Cross Spectral Density – Applications to Linear Systems with				
Random Inpu	ats and Outputs.				

#### **TEXT BOOKS:**

#### Total No. of Hours: 60

. .

.

- 1. Richard Durrett, " Probability : Theory and Examples", Thomson Learning, 3rd Edition, 2010
- 2. T.Veerarajan, "*Probability Theory and Random Process*", Tat McGraw Hill Pub. Co. New Delhi (2002)

#### **REFERENCES:**

- 1. M.K. Ochi, "Applied Probability and Stochastic Process" John Wolley and Sons (1990)
- 2. J.N. Kapur and H.C. Saxena, "Mathematical Statistics", Chand and Co. Ltd, New Delhi (1997)
- 3. Peebles, Jr.," *Probability, Random Variables and Random Signal Principles*" Tata Mc Graw Hill Pubs (1987).



DEPARTMENT OF ELECTRONICS AND COMMUNICATION ENGINEERING

OBJECTIVES         > To learn the systematic way of solving problems         > To understand the different methods of organizing large amounts of data         > To learn to program in C         > To efficiently implement the different data structures         > To efficiently implement solutions for specific problems         UNIT-I LINEAR DATA STRUCTURES
UNIT-I LINEAR DATA STRUCTURES 12 Hrs
Stacks, Queues & Lists Implementation and Application Singly linked list – Doubly linked lists.
UNIT-IINON LINEAR DATA STRUCTURE12 Hrs
Trees – Binary Trees – Binary Search Tree – Tree Traversals – AVL Trees
UNIT-III ALGORITHMS ANALYSIS 12 Hrs
Sorting And Searching – Space Complexity – Time Complexity – Big Oh – Binary Searching – Analysis – Quick sort – Heap sort – Merge sort – Analysis.
UNIT-IV GRAPH ALGORITHMS 12 Hrs
Graph operations – DFS – BFS – Minimum cost spanning tree – Krushkal's Prim's Algorithms
UNIT-V ALGORITHMS DESIGN METHODS 12 Hrs
Greedy Method – Shortest Path – Divide and Conquer – Matrix Multiplication – Dynamic Programming – Back Tracking – Traveling Sales Person Problem.
Total No. of Hours: 60
TEXT BOOKS:
1. Gilberg & Forugan, "Data Structures: A Pseudo Code Approach using C++ ", Thomson Learning 1st Edition, 2002.
<ol> <li>E.Horowitz, S.Sahani &amp; S.Rajasekharan, "<i>Computer Algorithms</i>", Galgotia 1999.</li> <li>Weiss Mark Allen. "<i>Data Structures and Algorithms Analysis in C</i>", Pearson Education, 2/e, 1997.</li> </ol>

#### **REFERENCES:**

- 1. E.Horowitz, S.Sahani & Dinesh Mehta, "Fundamental of Data Structures in C++", Galgotia 1999.
- 2. Sara Baase & Allen VanGelder," Computer Algorithms", Galgotia 2000
- 3. Bhagat Singh, Thomas L.Naps, "Introduction to Data Structures", BPB Publications



DEPARTMENT OF ELECTRONICS AND COMMUNICATION ENGINEERING

#### BEC13011 TRANSMISSION LINES & WAVEGUIDES

#### **OBJECTIVES**

- > To become familiar with propagation of signals through lines
- > To understand signal propagation at Radio frequencies
- > To understand radio propagation in guided systems
- > To become familiar with resonators

#### UNIT-I TRANSMISSION LINE BASICS

Different types of transmission lines – Definition of Characteristic impedance – The transmission line as a cascade of T-Sections - Definition of Propagation Constant, Basic transmission line equation- Wave Characteristics of an infinite transmission line, Transmission line parameters and their evaluation.

#### UNIT-II ATTENUATION AND REFLECTION

Waveform distortion – Distortion less transmission line – The telephone cable – Inductance loading of telephone cables. Input impedance of lossless lines, Conditions for minimum attenuation – Reflection on a line not terminated by Zo– Reflection factor and reflection loss

#### UNIT-III STANDING WAVES

The Line at Radio Frequencies: Standing waves and standing wave ratio on a line – One eighth wave line – The quarter wave line and impedance matching – The half wave line. The Smith Chart – Application of the Smith Chart –Single stub matching and double stub matching.

#### UNIT-IV GUIDED WAVES:

Waves between parallel planes of perfect conductors – Transverse electric and transverse magnetic waves – Characteristics of TE and TM Waves – Transverse Electromagnetic waves – Velocities of propagation – Component uniform plane waves between parallel planes – Attenuation of TE and TM waves in parallel plane guides.

#### UNIT-V RECTANGULAR AND CIRCULAR WAVEGUIDES:

Transverse Magnetic Waves in Rectangular Wave guides – Transverse Electric Waves in Rectangular Waveguides -Impossibility of TEM waves in waveguides - Solution of field equations in cylindrical co-ordinates – TM and TE waves in circular guides **Total No. of Hours : 60** 

#### **TEXT BOOKS:**

1.J.D.Ryder "Networks, Lines and Fields", PHI, New Delhi, 2003. (Unit I & II)2. E.C. Jordan and K.G.Balmain "Electro Magnetic Waves and Radiating System," PHI, New Delhi, 2003.

#### **REFERENCES:**

- 1. Ramo, Whineery and Van Duzer: "Fields and Waves in Communication Electronics" John Wiley, 2003.
- 2. David M.Pozar: "Microwave Engineering" 2nd Edition John Wiley.
- 3. David K.Cheng, "Field and Waves in Electromagnetism", Pearson Education, 1989.

#### 12 Hrs

0 4

3 1

# 12 Hrs

**12 Hrs** 

#### 12 Hrs



#### Dr.M.G.R. EDUCATIONAL AND RESEARCH INSTITUTE UNIVERSITY (Decl. U/S 3 of the UGC Act 1956) (Decl. U/S. 3 of UGC Act 1956) DEPARTMENT OF ELECTRONICS AND COMMUNICATION ENGINEERING

# BCS13L22DATA STRUCTURES USING C++ LAB0031OBJECTIVES

- > To implement the various data structure algorithms with examples
- 1. IMPLEMENTATION OF ARRAYS (SINGLE AND MULTI DIMENSIONAL)
- 2. IMPLEMENTATION OF STACK, QUEUE, CIRCULAR QUEUE (USING ARRAYS AND POINTERS)
- 3. SINGLE LINKED LIST
- 4. CIRCULAR LINKED LIST
- 5. DOUBLY LINKED LIST
- 6. GENERAL LISTS
- 7. EVALUATION OF EXPRESSION
- 8. BINARY TREE IMPLEMENTATION AND TRAVERSALS
- 9. IN ORDER THREADED BINARY TREES
- 10. QUICK SORT AND HEAP SORT
- 11. AVL TREE INSERTION.

#### DEPARTMENT OF ELECTRONICS AND COMMUNICATION ENGINEERING

#### MICROPROCESSOR AND MICROCONTROLLER **BEC13009**

## **OBJECTIVES**

STRIVE TO EXCEL

- To introduce the architecture and programming of 8085 microprocessor.
- > To introduce the interfacing of peripheral devices with 8085 microprocessor.
- > To introduce the architecture and programming of 8086 microprocessor.
- > To introduce the architecture, programming and interfacing of 8051 micro controller.

#### UNIT-I: 8085 CPU

8085 Architecture - Instruction set - Addressing modes - Timing diagrams -Assembly language-Programming -Counters – Time delays- Interrupts – Memory interfacing – Interfacing ,i/o devices, 8085 based system design.

#### **UNIT-II: PERIPHERALS INTERFACING**

Interfacing serial I/O (8251)-Parallel I/O (8255) -Keyboard and display controller (8279)-ADC/DAC Interfacing-Timer (8253).Programmable Interrupt Controller (8259), DMA controller, Applications of 8085

#### **UNIT-III: 8086 CPU**

Intel 8086 internal architecture -8086 Addressing modes -instruction set -8086 Assembly language-Interrupts, Introduction to Pentium processor.

#### **UNIT-IV: 8051 MICROCONTROLLER**

8051 Microcontroller hardware -I/O pins, Ports and circuits-External memory -Counters and Timers-Serial Data I/O –Interrupts.

#### **UNIT-V: 8051 PROGRAMMING AND APPLICATIONS**

8051 Instruction set - Addressing Modes - Assembly Language Programming -8051 interfacing Lcd, ADC, Sensors Stepper motors, Motors, Keyboard and DAC

#### **TEXT BOOKS:**

- 1. Ramesh S Gaonakar, "Microprocessor Architecture, Programming and Application with 8085", Penram International Publishing, New Delhi, 4th Edition 2000.(unit I,II)
- 2. John Uffenback,"The 80x86 Family, Design, "Programming and Interfacing", Pearson education, 3rd Edition 2002.
- 3. Mohammed ali Mazidi and Janice Gillispie Mazidi, "The 8051 Microcontroller and Embedded Systems" ,Pearson education Asia ,New Delhi,2003.(Unit IV,V).

#### **REFERENCES:**

- 1. A.K. Ray and K.M. Burchandi, "Intel Microprocessors Architecture Programming and Interfacing" McGraw Hill International edition, 2000.
- 2. Kenneth J. Ayala, "The 8051 Microcontroller Architecture Programming and Application", 2nd edition, Penram International publishers (India), New Delhi, 1996.
- 3. M. Rafi Quazzaman, "Microprocessors Theory and Applications", Intel and Motorola prentice Hall of India, Pvt.Ltd., New Delhi,2003.

# 9 Hrs

9 Hrs

# 9 Hrs

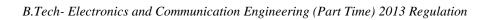
Total No. of Hours- 45

9 Hrs

9 Hrs

0 0 3

3



(Decl. U/S 3 of the UGC Act 1956) (Decl. U/s. 3 of UGC Act 1956)

#### DEPARTMENT OF ELECTRONICS AND COMMUNICATION ENGINEERING

## BEC13012 COMMUNICATION SYSTEMS 3 0 0

#### **OBJECTIVES**

- > To provide various Amplitude modulation and demodulation systems.
- > To provide some depth analysis in noise performance of various receiver.
- > To study some basic information theory with some channel coding theorem.

#### UNIT I: SIGNALS & NOISE

Periodic & Aperiodic Signals – Noise - External Noise – Thermal Agitation – Shot Noise – Noise Figure – Signal to Noise Ratio – Equivalent Noise Resistance

#### UNIT II: INTRODUCTION TO COMMUNICATION

Basic Communication Systems – Need for Modulation in Communication Systems – Amplitude Modulation – Double Side Band Amplitude Modulation – Single Side Band and VSB Modulation – Modulators. Noise in Linear Modulators - Noise in Linear Modulation Systems. FM Modulation.

#### UNIT III: DETECTORS, TRANSMITTER AND RECEIVER

AM Demodulators – FM Detectors, AM Transmitter. FM Transmitter – SSB Transmitters, Broadband Transmitter and Receiver AM & FM Receivers, Communication Receivers, Integrated Circuit Based AM & FM Transmitter:& Receiver.

#### UNIT IV: MODULATION TECHNIQUES AND PULSE MODULATION

Phase Modulation – Noise Triangle – Pre-Emphasis and De-Emphasis – Stereophonic FM Multiplex System – Comparison of Wideband and Narrow Band FM – AFC, Introduction – Sampling Theorem –Quantization, Quantization Error, PAM, PTM, PM, PCM – Telegraph..

#### UNIT V: DIGITAL MODULATION & INFORMATION THEORY

Introduction to Digital Modulation System, ASK, FSK, PSK, Transmitter and Receiver, Introduction-Information & Entropy, Source Coding Theory, Data Compaction, Discrete Memory-less Channel, Mutual Information Channel Capacity, Channel Coding Theory.

TEXT BOOKS:

- 1. Roy Blake, "Electronic Communication Systems", Thomson Learning 2nd Edition, , 2002.
- 2. George Kennedy: "Electronic Communication Systems", Tata McGraw Hill publications, 1992

#### **REFERENCES:**

1. Taub & Schilling," Principles of Communication", Tata McGraw Hill, 1986

# 9 Hrs

3

#### 9 Hrs

9 Hrs

# 9 Hrs

#### Total No. of Hrs: 45





(Decl. U/S 3 of the UGC Act 1956) (Decl. U/s. 3 of UGC Act 1956)

DEPARTMENT OF ELECTRONICS AND COMMUNICATION ENGINEERING

2. Simon Haykins, "Principles of Communications", Prentice Hall of India. 2001

BEE13033	CONTROL	SYSTEMS	3	1	0	4
OD IF OTIVES						

#### OBJECTIVES

- To understand the open loop and closed loop (feedback) systems.
- To understand time domain and frequency domain analysis of control systems required for  $\triangleright$ stability analysis.
- To understand the compensation technique that can be used to stabilize control systems

#### **UNIT I: TIME RESPONSE**

Standard test Signals-time domain study of first order and second order feedback control systems-Time domain specifications - I and II order system response - Error coefficients - Generalized error series - Steady state error - P, PI, PID controllers.

#### UNIT II: FREQUENCY RESPONSE

Frequency response - Bode plot - Polar plot - Constant M an N circles - Nichols chart - Determination of closed loop response from open loop response - Correlation between frequency domain and time domain specifications.

#### UNIT III: STABILITY OF CONTROL SYSTEM

Characteristics equation - Location of roots in S plane for stability - Routh Hurwitz criterion - Root locus construction - Effect of pole, zero addition - Gain margin and phase margin - Nyquist stability criterion.

#### UNIT IV: COMPENSATOR DESIGN

Performance criteria - Lag, lead and lag-lead networks - Compensator design using Bode plots.

#### UNIT V: STATE SPACE ANALYSIS

State space analysis - State space formulation -State variables - Phase variables and Canonical variables -Derivation of transfer function from state model- State transition matrix-Solution of state equations by Laplace transform - concept of controllability & observabliity.

#### **Total No. of Hours: 60**

#### **TEXT BOOKS:**

- 1. K. Ogata, 'Modern Control Engineering', 4th edition, Pearson Education, New Delhi, 2003 / PHI.
- 2. I.J. Nagrath & M. Gopal, 'Control Systems Engineering', New Age International Publishers, 2003.

#### **REFERENCES:**

- 1. B.C. Kuo, 'Automatic Control Systems', Prentice Hall of India Ltd., New Delhi, 1995.
- 2. M. Gopal, 'Control Systems, Principles & Design', Tata McGraw Hill, New Delhi, 2002.
- 3. M.N. Bandyopadhyay, 'Control Engineering Theory and Practice', Prentice Hall of India, 2003.



#### 12 Hrs

12 Hrs

# 12 Hrs

#### 12 Hrs



(Decl. U/S 3 of the UGC Act 1956) (Decl. U/s. 3 of UGC Act 1956)

#### DEPARTMENT OF ELECTRONICS AND COMMUNICATION ENGINEERING

BEC13010	LINEAR INTEGRATED CIRCUITS	3	0	0	3

#### **OBJECTIVES**

- > To introduce the basic building blocks of linear integrated circuits.
- > To teach the linear and non-linear applications of operational amplifiers.
- > To introduce the theory and applications of analog multipliers and PLL.
- > To teach the theory of ADC and DAC

#### UNIT I: CIRCUIT CONFIGURATION FOR LINEAR ICs

Current Sources, Analysis of Difference Amplifiers with Active Loads, Supply and Temperature Independent Biasing, Band Gap References, Monolithic IC operational Amplifiers, Specifications, Frequency Compensation, Slew Rate and Methods of Improving Slew Rate.

#### **UNIT II: APPLICATION**

Scale Changer- Inverter and Non-inverter - summer and Subtractor – Multiplier and Divider – Differentiator and Integrator – Instrumentation Amplifier – AC Amplifier – Op- Amp Circuits using Diodes; Precision Rectifier – Clipper and Clamper – Sample and Hold Circuit – Log and Antilog Amplifiers.

#### UNIT III: COMPARATORS AND SIGNAL GENERATORS

Applications of Comparators – Regenerative Comparators (Schmitt Trigger) – Square Wave Generator (Astable Multivibrator) – Monostable Multivibrator – Triangular Wave Generator – Saw Tooth Wave Generator – Sine Wave Generators Based on IC555 Timer, IC556 Timer.

#### UNIT IV: ACTIVE FILTERS AND TIMERS

RC Active Filters: Low pass – High pass – Band pass – Band reject – Notch – First order – Second order – Transformation – State Variable Filter – Switched Capacitor Filters – Timer Functional Diagram – Monostable operation – Astable operation – Application – Schmitt Trigger – Counter Timers.

#### UNIT V: PLL, ADC AND DAC

Basic Principles – Phase Detector and Comparator: Analog and Digital Voltage Controlled Oscillator – Low pass Filter - PLL – Applications of PLL – DAC/ADC Techniques – Integrating DAC /ADC Specifications, High Speed A/D Converters (EX: Sigma-Delta ADC)

#### Total No. of Hrs: 45

#### **TEXT BOOKS:**

- 1. James. M. Fiore, "Operational amplifiers and linear integrated circuits", 1st Edition, Thomson Learning.
- 2. Roy Choudhury and Shail Jain: Linear Integrated Circuits, New Age International Publishers. 1991.

#### **REFERENCES:**

- 1. Coughlin and Dirscol, "Operational Amplifiers and Linear Integrated Circuits", Prentice Hall of India Pvt., Ltd., 1992
- 2. Millman and Halkias:"Integrated Electronics", McGraw Hill, 1992.

#### 9 Hrs

9 Hrs

# 9 Hrs

9 Hrs



#### Dr.M.G.R. EDUCATIONAL AND RESEARCH INSTITUTE UNIVERSITY (Decl. U/S 3 of the UGC Act 1956) (Decl. U/S. 3 of UGC Act 1956) DEPARTMENT OF ELECTRONICS AND COMMUNICATION ENGINEERING

## BEC13L13DIGITAL & MICROPROCESSOR LAB0031

**OBJECTIVES:** 

- > To implement the characteristics of linear IC's, digital IC's and flip flops
- > To implement the various programming examples using 8085 Microprocessor
- 1. VERIFICATION OF LOGIC GATES.
- 2. CONSTRUCTION OF HALF ADDER AND FULL ADDER.
- 3. DESIGN OF MUX AND DEMUX.
- 4. CONSTRUCTION OF FLIP FLOPS.
- 5. DESIGN OF COUNTERS. (SYNCHRONOUS COUNTER)
- 6. PROGRAMS IN 8085.
- 7. PROGRAMS IN 8086.
- 8. STEPPER MOTOR CONTROL.
- 9. WAVEFORM GENERATION.
- 10. TRAFFIC LIGHT CONTROLLER.
- 11. KEYBOARD INTERFACING.
- 12. MATRIX DISPLAY.



## Dr.M.G.R. EDUCATIONAL AND RESEARCH INSTITUTE UNIVERSITY (Decl. U/S 3 of the UGC Act 1956) (Decl. U/s. 3 of UGC Act 1956) DEPARTMENT OF ELECTRONICS AND COMMUNICATION ENGINEERING

#### BMG13007 MANAGEMENT CONCEPTS AND ORGANIZATIONAL BEHAVIOR 3 0 0 3

#### **OBJECTIVE**

> Knowledge on the management is essential for all kinds of people in all kinds of organizations. After studying this course, students will be able to have a clear understanding of the managerial functions like planning, organizing, staffing, leading and controlling. Students will also gain some basic knowledge on international aspect of management.

#### **UNIT-I:**

Management-Definition, Evolution-Nature of Management-Distinction Between Administration and Management, MBO, Management Functions-Planning, Organization, Motivating, Control and Operations-Marketing, Finance, HR.

#### **UNIT-II**

Organizing Definitions-Process of Organization-Importance of Organization-Organization Structure-Organizational Chart-and Managing HR and Communicating-Types of Communication-Formal Communication-Features of Formal Communication, Motivating and Leading.

#### **UNIT-III:**

Behaviour of an Individual in an Organization-Attitude, Value, Job Satisfaction, Personality, Perception, Concepts of Learning, Motivation, Theories and Application. Group Behavior-Structure Process, Decision Making, Work Team-Different from Group.

#### **UNIT-IV:**

Power and Politics, Directing-Characteristics of Directing-Importance of Directing-Principles of Directing-Techniques of Directing, Organizational Culture, Organizational Work Culture and Work Design.

#### UNIT-V:

HR Policies and Practices, Definitions of Supervision-Qualities of a Good Supervisor-Responsibilities or Functions of a Supervisor, Appraisal of Performance-Span of Supervision Managing the Future-New Worker/New Organization etc.

#### Total No. of Hours: 45

#### **TEXT BOOKS:**

- 1. Jayasankar.J, "Principles of Management", Margham Publications
- John Pierce,"Management and Organisational Behaviour", 1 st Edition, Thomson Learning(2005) 2
- 3. L.K.M. Prasad, "Management Principles", Sultan Chand and Sons

#### **REFERENCES:**

- 1. Koontz, "Essentials of Management", Tata Mc Graw-Hill Publications(2001)
- 2. Gupta C.B., "Management Theory and Practice", Sultan Chand and Sons

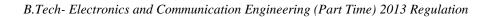
# B.Tech- Electronics and Communication Engineering (Part Time) 2013 Regulation

# 9 Hrs

9 Hrs

9 Hrs

## 9 Hrs



(Decl. U/S 3 of the UGC Act 1956) (Decl. U/s. 3 of UGC Act 1956)

#### DEPARTMENT OF ELECTRONICS AND COMMUNICATION ENGINEERING

DIGITAL SIGNAL PROCESSING

# **BEC13013**

#### **OBJECTIVES**

- To study DFT and its computation  $\triangleright$
- ⊳ To study the design techniques for digital filters
- ⊳ To study the finite word length effects in signal processing
- To study the non-parametric methods of power spectrum estimations  $\triangleright$
- To study the fundamentals of digital signal processors.

#### **UNIT I: DFT AND FFT**

Discrete Fourier Transform (DFT)-Properties-Convolution of Sequences-Linear Convolution-Circular Convolution-Introduction to Radix-2 FFT-Properties -DIT (FFT)-DIF (FFT)-Algorithms of Radix-2FFT-Computing Inverse DFT by doing a direct DFT.

#### **UNIT II: DESIGN OF DIGITAL FILTER**

Review of Design Techniques for Analog Low Pass Filters-Frequency Transformation-Design of IIR Filters-Properties of IIR Filters-Characteristics of FIR Filters with Linear Phase-Properties of FIR Filters-Design of FIR Filters using Windows-Fourier Series Method-Frequency sampling Method.

#### **UNIT III:** FINITE WORD LENGTH EFFECT

Quantization Noise-Derivation for Quantization Noise Power-Fixed Point and Binary Floating Point Number Representations-Comparison-Overflow Error-Truncation Error-Co-efficient Quantization Error-Limit Cycle Oscillations-Signal Scaling-Analytical Model of Sample and Hold Operations.

#### **UNIT IV:** MULTIRATE SIGNAL PROCESSING

Multi rate Signal Processing-Interpolation, Decimation, Single and Multistage Realization, Filter Bank Implementation, Applications-Sub Band Coding.

#### UNIT V: AN OVERVIEW OF TMS320CXX

Introduction-Architecture of TMS Processor, Buses-Internal Memory Organization-Central Processing Unit-Arithmetic Logic Unit-Barrel Shifter-Multiplier/Adder Unit-Compare, Select and Store Unit-Exponent Encoder-Pipeline-on Chip Peripherals-External Bus Interface-Data Address Generation Logic-Programme Address Generation Logic.

#### **TEXT BOOKS:**

- Sanjit k.Mitra "Digital signal processing", A Computer Based Approach, Tata McGraw Hill, New 1. delhi.1998.
- 2. Johnny R.Johnson,"Introduction to Digital Signal Processing", Minth printing, September 2001.
- 3. M.D.Srinath, P.K.Rajasekaran, R.Vishwanathan "Introduction to Statistical Signal Processing With Application", Prentice-Hall of India Pvt.Ltd., NEW DELHI, 1999.

#### **REFERENCES:**

- 1. Ashok Ambardar," Analog And Digital Signal Processing", 2<sup>nd</sup> Edition, Thomson Learning 2000.
- 2. Ashok Ambardar,"Analog and Digital Signal Processing A Modern Introduction", I st edition Thomson Learning 2006

# 15 Hrs

Total No. of Hrs: 60

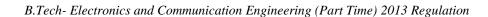
## 3 1 0 4



# 9 Hrs

# 12 Hrs

12 Hrs



#### DEPARTMENT OF ELECTRONICS AND COMMUNICATION ENGINEERING

#### > To study pulse modulation and discuss the process of sampling, quantization and coding that are fundamental to the digital transmission of analog signals.

3

1

0

4

 $\geq$ To learn error control coding which encompasses techniques for the encoding and decoding of digital data streams for their reliable transmission over noisy channels.

#### UNIT I: PULSE MODULATION

PCM and TDMA Principles, Differential Pulse Code Modulation and Delta Modulation, Linear Prediction and Prediction Filters, Speech Coding at Low Bit Rates.

#### UNIT II: BAND LIMITED SIGNALING

Power Spectra of PAM Signals; Inter Symbol Interference, Ideal Nyquist Channel, and Raised Cosine Channels, Correlative Coding and Precoding, Eye Patterns and Equalization Techniques.

#### UNIT III: DIGITAL MODULATION, DETECTION AND ESTIMATION 12 Hrs

Gram Schmidt Procedures, Matched Filters, Correlation Receivers, Likelihood Functions, and Maximum Likelihood Detections, BPSK, QPSK, FSK and MSK Schemes Bit and Symbol Error Properties, Performance, Comparisons, Principles of Carrier and Timing Synchronizations.

#### UNIT IV: ERROR CONTROL CODING

Introduction to Linear Block Codes, Hamming Codes, BCH Coding, RS Coding, Convolution coding, Coding Grain Viterbi Decoding.

#### UNIT V: SPREAD SPECTRUM SYSTEMS

Pseudo Noise Sequences, Generation and Correlation Properties, Direct Sequence Spread Spectrum Systems, Frequency Hop System, Processing Gain Anti-jam and Multipath Performance.

## Total No. of Hrs: 60

#### **TEXT BOOKS:**

- 1. B.P. Lathi," Modern Digital and Analog communication system", Oxford publications, Third edition.
- 2. Simon Haykins, "Digital communications", John Wiley, 1988.

#### **REFERENCES:**

- 1. Roy Blake, "Electronic Communication systems", , Thomson Learning, 2nd edition 2002
- 2. John. G. Proakis, m"Digital Communication", McGraw Hill Inc., Third Edition, Malaysia, 1995.
- 3. M.K. Simen, "Digital Communication Techniques Signal Design & Detection", Prentice Hall of India, 1999.

DIGITAL COMMUNICATION



# 12 Hrs

12 Hrs

#### **12 Hrs**

#### **12 Hrs**

STRIVE TO EXCEL

**BEC13014** 

**OBJECTIVES** 



DEPARTMENT OF ELECTRONICS AND COMMUNICATION ENGINEERING

# BEC13016ANTENNAS AND WAVE PROPAGATION3104OBJECTIVES

- > To study radiation from a current element.
- > To study antenna arrays
- > To study aperture antennas
- > To learn special antennas such as frequency independent and broad band antennas.
- > To study radio wave propagation.

#### UNIT I: RADIATION PRINCIPLE AND ANTENNA TERMINOLOGIES

Principle of Radiation, Isotropic Radiator - Antenna Terminologies - Reciprocity Theorem - Friis Formula

#### UNIT II: ANTENNA FUNDAMENTALS

Introduction – Basic Antenna Parameters - Beam Area - Directivity Gain – Resolution Aperture – Point Sources – Arrays of Point Sources - Radiation from an Oscillating Dipole - Short Linear Antennas - Half Wave Dipole as a Basic Radiating Element - Folded Unipole and Dipole Antennas - Shunt Fed Dipoles - Slot Antennas - Loop Antennas - Standing Wave Radiators.

#### UNIT III: ANTENNA ARRAYS& PRACTICE

Pattern Multiplication - Arrays of Two Driven Antennas - Broadside Arrays - End Fire Arrays - Collinear Arrays - Parasitic Arrays - Antenna for Low & Medium Frequencies - Tower Antenna

#### UNIT IV: SPECIAL ANTENNA

Effects of Ground on Antenna Performance - Ground Systems - Top Loading - Excitation Methods - Antenna Couplers, Baluns - Yagi Antenna - Comer Reflector - Biconical Antennas - Turnstile Antennas - Helical Antennas - Parabolic Reflectors

#### UNIT V: WAVE PROPAGATION:

Propagation in Free Space - Propagation Around the Earth - Surface Wave and its Propagation - Structure of the Ionosphere - Propagation of Plane Waves in an Ionized Medium - Determination of Critical Frequencies - Maximum Usable Frequency - Effect of Earth's Magnetic Field - Ionospheric Variations - Fading - Tropospheric Propagation - Space Wave - Super Refraction - Frequency - Refractive Index of Troposphere - Effect of Surface Irregularities -Scatter Propagation.

Total No. of Hrs: 60

#### **TEXT BOOKS:**

- 1. Prasad .K.D., "Antennas and Wave Propagation", Satya Prakasan, 3rd Edition, 1996
- 2. John D. Kraus, "Antennas" Tata McGraw Hill 2nd Edition, 2000.

#### **REFERENCES:**

1. Edward. C. Jordan and Keith. G. Balmain, "*Electromagnetic Waves and Radiating Systems*", Prentice Hall, 2nd Edition, 1995.

# 12 Hrs

## 12 Hrs

# 12 Hrs

# 12 Hrs



(Decl. U/S 3 of the UGC Act 1956) (Decl. U/s. 3 of UGC Act 1956)

DEPARTMENT OF ELECTRONICS AND COMMUNICATION ENGINEERING

Ballany, "Antenna Theory", John Wiley & Sons, second edition, 2003.

BEC13L06

2.

#### COMMUNICATION LAB – I

0 0 3 1

**OBJECTIVES:** 

- > To implement the various analog and digital modulation and demodulation techniques.
- 1. DESIGN AND TESTING OF AMPLITUDE MODULATION
- 2. DESIGN AND TESTING OF AMPLITUDE DEMODULATION
- 3. DESIGN AND TESTING OF FREQUENCY MODULATION
- 4. DESIGN AND TESTING OF FREQUENCY DEMODULATION (ANY ONE METHOD)
- 5. DESIGN AND TESTING OF PULSE AMPLITUDE MODULATION & DEMODULATION
- 6. DESIGN AND TESTING OF ASK, FSK AND PSK
- 7. STUDY OF LINE CODING AND DECODING TECHNIQUES
- 8. STUDY OF SAMPLING
- 9. STUDY OF PULSE CODE MODULATION.
- 10. DESIGN & TESTING OF EYE PATTERN
- 11. BLOCK/HAMMING CODES.
- 12. PN SEQUENCE GENERATOR.



(Decl. U/S 3 of the UGC Act 1956) (Decl. U/s. 3 of UGC Act 1956)

#### DEPARTMENT OF ELECTRONICS AND COMMUNICATION ENGINEERING

#### **BEC13019 MICROWAVE ENGINEERING** 3 0 3 Λ **OBJECTIVES**

- $\triangleright$ To study Microwave sources and amplifiers.
- To study passive microwave components and their S- Parameters.
- To study Microwave semiconductor devices & applications.  $\triangleright$

#### UNIT I: **MICROWAVE GENERATORS**

Limitations of Conventional Tubes at Very High Frequencies - Velocity - Modulated Tubes, Two - Cavity Klystron Amplifiers, Reflex Klystron Oscillators, Multi - Cavity klystron Amplifiers - Periodic Slow - Wave Structures and their Use in Traveling Wave Tube Amplifiers, Focusing Techniques, TWTA Performance Characteristics - Electron Motion in Crossed Electric and Magnetic Fields, Magnetron Oscillators, Hartree Equation Rieke Diagram and Performance Charts - Other Microwave Tubes.

#### UNIT II: MICROWAVE SOLID-STATE DEVICES

Varactor Diodes, Manley - Rowe Relations, Low Noise Parametric Amplifiers, Harmonic Generation with Varactors and Step-Recovery Diodes - Transferred - Electron Devices and Their Operation, Cavity - Controlled Modes, LSA Mode-Avalanche - Transit Time Devices and Their Operation, TRAPATT Mode, Other Devices for Microwave Generation - PIN Diodes and Their use as Attenuators and Switches - Fabrication Techniques.

#### UNIT III: MICROWAVE CIRCUITS

Small – Signal Equivalent Circuits, High-Frequency Applications, Performance Criteria and Limitations of BJTs and FETs – HEMTs – Fabrication Techniques

#### **UNIT IV** MICROWAVE PASSIVE DEVICES

Transmission Lines for use at Microwave and Wave Frequencies – Attenuators, Directional Couplers, Terminators, Phase Shifters, Faraday Rotations Isolators and Circulators, Resonance Isolators and Field Displacement Isolators, Microwave Filters, Frequency Meters, Hybrid Junctions, Duplex - Microwave Integrated Circuits.

#### UNIT V **MICROWAVE MEASUREMENTS**

Slotted - Line Techniques - Measurements of Wavelength - Measurement of Low and High VSWR - Measurement of Frequency and Frequency Meters - Measurement of Insertion Loss and Attenuation by Substitution Methods -Measurement of Low and High Powers at Microwave Frequencies - Modern Measurement Techniques using Automatic Network Analyzer and Spectrum Analyzer.

#### **TEXT BOOKS:**

- Annapurna Das, Sisir. K. Das, "Microwave Engineering", Tata McGraw Hill Co., Ltd., 1999. Reprint 2001. 1.
- 2. Samuel Y.LIAO: "Microwave Devices and Circuits" - Prentice Hall of India - 3rd Edition (2003)

#### **REFERENCES:**

- 1. D.M. Pozer, "Microwave Engineering", Addison Wesley, 1998.
- 2. R.E. Collin: Foundations for Microwave Engg. IEEE Press Second Edition (2002)

#### 9 Hrs

9 Hrs

#### 9 Hrs

9 Hrs

#### 9 Hrs

#### Total No. of Hrs: 45



#### DEPARTMENT OF ELECTRONICS AND COMMUNICATION ENGINEERING

#### BEC13020 INTRODUCTION TO VLSI DESIGN & EMBEDDED SYSTEMS 3 1 0 4 OBJECTIVES

- > To learn the basic CMOS circuits.
- To learn the CMOS process technology.
- > To learn techniques of chip design using programmable devices.
- > To learn the concepts of modeling a digital system using Hardware Description Language.
- > To learn PIC microcontroller

#### UNIT I: VLSI FABRICATION TECHNOLOGY

An Overview of Wafer Fabrication-Wafer Processing – Oxidation – Patterning – Diffusion – Ion Implantation – Deposition – Silicon Gate n-MOS Process – CMOS Process – n-well – p-well – Twin Tub – CMOS Process Enhancements – Interconnect – Circuit Elements.

#### UNIT II: DESIGNING COMBINATIONAL LOGIC GATES IN CMOS 12 Hrs

Stick Diagram, Static CMOS DESIGN: Complementary CMOS, Ratioed Logic, Pass Transistor Logic, Dynamic CMOS Design: Basic Principles, Domino CMOS, n-p CMOS Logic – Introduction to FPGA.

#### UNIT III: DESIGNING SEQUENTIAL LOGIC CIRCUITS

Classification of Memory Elements, Static Latches and Registers, Multiplexer Based Latches, Static SR Flip Flops. Dynamic Latches and Registers, Dynamic Transmission Gate Register, Clocked CMOS Register TSPCR. Dynamic Shift Register.

#### UNIT IV: VHDL & VERILOG PROGRAMMING

Basic Language Elements-Behavioral Modeling, Structural Modeling, Dataflow Model in Programming Examples.

#### UNIT V: PIC MICROCONTROLLER

Programming of PIC Micro Controllers. Architecture of 16C54 and 16F84 Micro Controllers. Instruction Set of PIC Micro Controllers. Simple Applications with the above PIC Micro Controllers, ARM Processor- Architecture and Examples Programs.

#### Total No. of Hrs: 60

#### **TEXT BOOKS:**

- 1. Charles. H. Roth, "Digital System design using VHDL", Thomson Learning, 1st Edition (with CD), 2000.
- 2. Douglas A Pucknell and Kamran Eshanghain, "Basic VLSI Design," Prentice Hall of India, New Delhi. November 2001.
- 3. Navabi.Z. "VHDL Analysis and modeling of Digital systems" McGraw Hill, 1993
- 4. Debaprabad Das "VLSI Design", Oxford, 2011

#### **REFERENCES:**

- 1. Wayne wolf, "Modern VLSI Design", , Prentice Hall, 2nd Edition ,1998
- 2. Charles H. Roth, "Digital System Design using VHDL". I edition Thomson Learning 2000.

# 12 Hrs

12 Hrs

12 Hrs

#### ISO Reference Model, Open System Standard, Transmission of Digital Data - Electrical Interface, Modems, Line Configuration, Error Detection and Correction (CRC) - Introduction to Bluetooth.

#### DATA LINK CONTROL AND PROTOCOLS **UNIT II:**

DATA COMMUNICATION

To understand different storage media and OSI layers

To introduce the students the functions of different layers. To introduce IEEE standard employed in computer networking.

Flow Control and Error Control, Stop And Wait, Sliding Windows, Automatic Repeat (ARQ), Asynchronous Protocols, - X Modem, Y Modem, Synchronous Protocols - Character Oriented and Bit Oriented Protocols (HDLC).

#### UNIT-III LOCAL AREA NETWORKS

IEEE 802 Standards, LLC, MAC Layer Protocols - CSMA/CD Ethernet, Token Bus, Token Ring, FDDI, Distributed Queue Dual Bus, Switched Multimegabit Data Service.

#### **UNIT-IV** WIDE AREA NETWORKS

Circuit Switch Packet Switch, Message Switching, X.25 Protocols, Architecture and Layers of Protocol, ISDN and ATM Protocol - Architecture Header Structure, Function of AAL Layer, Internetworking Devices, Repeater, Bridge, Routers and Gateways, Routing Algorithms.

#### **UNIT-V UPPER OSI LAYERS**

Session Layer Protocols, Presentation Layer - Data Security, Brief Introduction to Encryption / Decryption, Data Compression, Application Layer Protocols, MHS, File Transfer.

#### **TEXT BOOKS:**

- Behrous A. Forouzan Etal, "Data Communication and Networking", , Tata McGraw Hill, 2<sup>nd</sup> Edition, 2000. 1.
- William A, Shay, "Understanding Data Communications and Networks", Thomson Learning, , 3rd Edition 2. 2003.
- 3. Miller, "Data and Network Communications", Thomson Learning

4. Gallo, "Computer Communications and Networking Technologies", , Thomson Learning, 1st edition 2001. **REFERENCES:** 

- 1. William Stallings, "Data and Computer Communication", , Prentice Hall of India, Fifth Edition 1997.
- 2. Andrew S. Tanenbaum, "Computer Networks", Prentice hall of India, Third Edition 1996.
- 3. Fred Hallsall, "Data Communication Computer Networks and Open System", Addison Wesley, 1992.

B.Tech- Electronics and Communication Engineering (Part Time) 2013 Regulation

#### Dr.M.G.R. **EDUCATIONAL AND RESEARCH INSTITUTE** UNIVERSITY

(Decl. U/S 3 of the UGC Act 1956) (Decl. U/s. 3 of UGC Act 1956)

#### DEPARTMENT OF ELECTRONICS AND COMMUNICATION ENGINEERING

BCS13034	COMPUTER NETWORKS	3	0	0	
OBJECTIVES					

To introduce the features of different I/O peripheral devices and their interfaces.

To make students to get familiarized with different protocols and network components.

 $\triangleright$ 

 $\geq$  $\geq$ 

 $\triangleright$ 

UNIT I:



# 9 Hrs

3

9 Hrs

9 Hrs

9 Hrs

#### 9 Hrs

## Total No. of Hrs: 45



#### Dr.M.G.R. EDUCATIONAL AND RESEARCH INSTITUTE UNIVERSITY (Decl. U/S 3 of the UGC Act 1956) (Decl. U/S, 3 of UGC Act 1956) DEPARTMENT OF ELECTRONICS AND COMMUNICATION ENGINEERING

**BEC13L08** 

#### **COMMUNICATION LAB-II**

0 0 3 1

#### **OBJECTIVES**

- > To learn the characteristics of Klystron, Gunn and various optical devices
- 1. REFLEX KLYSTRON MODE CHARACTERISTICS.
- 2. MEASUREMENT OF GUIDE WAVE LENGTH
- 3. MEASUREMENT OF VSWR AND IMPEDANCE OF UNKNOWN LOADS, INCLUDING MEASUREMENT OF HIGH VSWRS.
- 4. MEASUREMENT OF THE COUPLING AND THE DIRECTIVITY OF WAVE-GUIDE DIRECTIONAL COUPLERS.
- 5. MEASUREMENT OF INSERTION LOSS AND ISOLATION OF NON RECIPROCAL FERRITE DEVICES.
- 6. STUDY OF TEE JUNCTION (E-PLAN, H-PLANE AND E-H PLANE TEES.)
- 7. MEASUREMENT OF THE GAIN AND RADIATION PATTERN OF A WAVE GUIDE HORN ANTENNA
- 8. STUDY OF GUNN OSCILLATOR CHARACTERISTICS.
- 9. STUDY OF A FIBER-OPTIC COMMUNICATION LINK.
- 10. CHARACTERISTICS OF LED AND PIN DIODE
- 11. CHARACTERISTICS OF LASER DIODE
- 12. CHARACTERISTICS OF AVALANCHE PHOTO DIODE
- 13. MEASUREMENTS OF FIBER PARAMETER: NUMERICAL APERTURE, ATTENUATION.



#### DEPARTMENT OF ELECTRONICS AND COMMUNICATION ENGINEERING

BEC13018OPTICAL COMMUNICATION3104OBJECTIVES

- > To learn the basic elements of optical fiber transmission link, fiber modes configurations and structures.
- > To understand the different kind of losses, signal distortion in optical wave guides and other signal degradation factors.
- To learn the various optical source materials, LED structures, quantum efficiency, Laser diodes and different fiber amplifiers.
- To learn the fiber optical receivers such as PIN APD diodes, noise performance in photo detector, receiver operation and configuration.
- To learn fiber slicing and connectors, noise effects on system performance, operational principles WDM and solutions.

#### UNIT I: INTRODUCTION TO OPTICAL FIBERS

The General System – Evolution of Fiber Optical System – Elements of an Optical Fiber Transmission Link – Ray Theory Transmission – Cylindrical Fiber – Single Mode Fibers

#### UNIT II: ATTENUATION OF OPTICAL FIBERS

Absorption Losses, Scattering Losses – Bending Losses – Core and Cladding Losses – Material Dispersion – Wave Guide Dispersion – Signal Distortion in SM Fibers - Inter-modal Dispersion

#### UNIT III: OPTICAL SOURCES

Direct and Indirect Band Gap Material – LED Structures - LED Power and Efficiency – Modulation – Laser Diodes Structures and Radiation Pattern – Single Mode Lasers – Modulation of Laser Diodes.

#### UNIT IV: OPTICAL DETECTORS

PIN and APD Diodes – Photo Detector Noise, SNR, Detector Response Time, Avalanche Multiplication Noise – Comparison of Photo Detectors – Fundamentals Receiver Operation – FET Pre-amplifiers

#### UNIT V: DIGITAL SYSTEMS

Point –Point Links – System Design Consideration – Fiber Splicing and Connectors – Line Power Budget – Rise Time Budget – Noise Effects on System Performance – Operational Principles of WDM.

#### Total No. of Hrs: 60

#### **TEXT BOOKS:**

- 1. Gerd Keiser, "Optical Fiber Communication System", McGraw Hill, International, Singapore 3<sup>rd</sup> ed., 2000.
- 2. John M. Senior, "Optical Fiber Communication principles and practice" Prentice Hall of India private limited, 1996

#### **REFERENCES:**

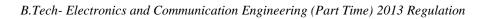
- 1. J. Gower, "Optical communication system", Prentice Hall of India, 2001.
- 2. Govind P. Agrawal "Fiber-Optic Communication Systems", Wiley India 3rd Edition.

#### 12 Hrs

12 Hrs

12 Hrs

# 12 Hrs



#### DEPARTMENT OF ELECTRONICS AND COMMUNICATION ENGINEERING

# BEC13021CELLULAR MOBILE COMMUNICATION303OBJECTIVES

- > It deals with the fundamental cellular radio concepts such as frequency reuse and handoff.
- It presents different ways to radio propagation models and predict the large scale effects of radio propagation in many operating environment.
- > It provides idea about analog and digital modulation techniques used in wireless communication.

#### UNIT I: INTRODUCTION TO WIRELESS MOBILE COMMUNICATION

History and Evolution of Mobile Radio Systems, Types of Mobile Wireless Services / Systems – Cellular, WII, Paging, Satellite Systems, Standard, Future Trends in Personal Wireless Systems.

#### UNIT II: CELLULAR CONCEPT AND SYSTEM DESIGN FUNDAMENTALS 9 Hrs

Cellular Concept and Frequency Reuse, Multiple Access Schemes, Channel Assignment and Handoff, Interface and System Capacity, Trunking and Erlang Capacity Calculations.

#### UNIT III: MOBILE RADIO PROPAGATION

Radio Wave Propagation Issues in Personal Wireless Systems, Propagation Models, Multipath Fading and Based and Impulse Models, Parameters of Mobile Multipath Channels, Antenna System in Mobile Radio.

#### UNIT IV: MODULATION AND SIGNAL PROCESSIN

Analog and Digital Modulation Techniques, Performance of Various Modulation Techniques – Spectral Efficiency, Error Rate, Power Amplification, Equalization / Rake Receiver Concepts, Diversity and Space-Time Processing, Speech Coding and Channel Coding.

#### UNIT V: SYSTEM EXAMPLES AND DESIGN ISSUES

Multiple Access Techniques – FDMA, TDMA and CDMA Systems, Operational Systems, Wireless Networkingadhoc Network, Design Issues in Personal Wireless Systems.

#### Total No. of Hrs: 45

#### **TEXT BOOKS:**

- 1. Roy Blake," Wireless Communication technology", Thomson Learning, 1st Edition 2001.
- 2. Dharma P. Agarwal," Introduction to wireless and Mobile systems",, Thomson Learning, II Edition, 2006.
- 3. T.S. Rappaport, "Wireless Communication, Principle and Practice", Prentice Hall, NJ, 1996

#### **REFERENCES:**

- 1. K. Feher, "Wireless Digital Communication", Prentice Hall of India, New Delhi, 1995.
- 2. W.C.Y. Lee, "*Mobile Communication Engineering Theory and Application*", Tata McGraw Hill International, Second Edition ,1998.



9 Hrs

9 Hrs



(Decl. U/S 3 of the UGC Act 1956) (Decl. U/s. 3 of UGC Act 1956)

#### DEPARTMENT OF ELECTRONICS AND COMMUNICATION ENGINEERING

BEC13E01	BIOMEDICAL INSTRUMENTATION	3	0	0	3

#### **OBJECTIVES**

- > To study the methods of recording various bio potentials
- > To study how to measure biochemical and various physiological information
- > To understand the working of units which will help to restore normal functioning
- > To understand the use of radiation for diagnostic and therapy
- > To understand the need and technique of electrical safety in Hospitals

#### UNIT I: BASIC PHYSIOLOGY

Cells and their Structures – Transport of Ions Through Cell Membrane – Resting and Excited State – Transmembrane Potential – Action Potential – Bio-Electric Potential – Nervous System – Physiology of Muscles – Heart and Blood Circulation – Respiratory System – Urinary System.

#### UNIT II: BASIC TRANSDUCER PRINCIPLES AND ELECTRODES

The Transducer Principles – Active Transducers – Passive Transducers – Transducer for Bio-Medical Application – Electrode Theory- Bio-Potential Electrode – Bio-Chemical Transducer.

#### UNIT III: CARDIOVASCULAR SYSTEM

The Heart and Cardiovascular System – Blood Pressure – Characteristics of Blood Flow – Heart Sounds - Electro Cardiography – Measurements of Blood Pressure – Measurement of Blood Flow and Cardiac O/P Plethysmography – Measurements of Heart Sounds.

#### UNIT IV: X-RAY AND RADIOISOTOPE INSTRUMENTATION:

X-ray Imaging Radiography – Fluoroscopy – Image Intensifiers – Angiography - Medical use of Radioisotopes – Beta Radiations – Detectors – Radiation Therapy.

#### UNIT V: BIO-TELEMETRY:

Introduction to Bio-Telemetry – Physiological Parameters Adaptable to Bio-Telemetry – The Components of Bio-Telemetry Systems – Implantable Units – Applications of Telemetry in Patient Care – Application of Computer in Bio-Medical Instrumentation, Anatomy of Nervous System – Measurement from the Nervous System – EEG – EMG.

#### Total No. of Hrs: 45

#### **TEXT BOOKS:**

- 1. M. Arumugam, "Bio-medical Instrumentation" Anuradha Agencies Publishers, 1992.
- 2. Khandpur," Handbook on Biomedical Instrumentation" Tata McGraw Hill Co Ltd., 1989.

#### **REFERENCES:**

- 1. Lesis Cromwell Fred, J.Werbell and Erich A.pfraffer, "*Biomedical instrumentation and Measurements*" Prentice Hall of India, 1990.
- 2. Joseph J.Carr and John M.Brown, "Introduction to Biomedical equipment Technology", John Wiley and Sons, New York, 1997.

# 9 Hrs

9 Hrs

9 Hrs

#### 9 Hrs



DEPARTMENT OF ELECTRONICS AND COMMUNICATION ENGINEERING

# BEC13E02DIGITAL IMAGE PROCESSING3003OBJECTIVES

- > To study the image fundamentals and mathematical transforms necessary for image processing.
- > To study the image enhancement techniques
- > To study image restoration procedures.
- > To study the image compression procedure
- > To study the image segmentation and representation techniques.

#### UNIT I CONTINUOUS AND DISCRETE IMAGES AND SYSTEMS

Light, Luminance, Brightness and Contrast, Eye, The Monochrome Vision Model, Processing Problems and Applications, Vision Camera, Digital Processing System, 2-D sampling Theory, Aliasing, Image Quantization, Lloyd Max Quantizer, Dither, Color Images, Linear Systems And Shift Invariance, Fourier Transform, Z-Transform, Matrix theory Results, Block Matrices and Kronecker Products.

#### UNIT II IMAGE TRANSFORMS

2-D orthogonal and Unitary Transforms, 1-D and 2-d DFT, Cosine, Sine, Walsh, Hadamard, Haar, Slant, Karhunen-Loeve, Singular Value Decomposition Transforms.

#### UNIT III IMAGE ENHANCEMENT

Point Operations – Contrast Stretching, Clipping and Thresholding Density Slicing, Histogram Equalization, Modification and Specification, Spatial Operations – Spatial Averaging, Low Pass, High Pass, Band Pass Filtering, Direction Smoothing, Medium Filtering, Generalized Cepstrum and Homomorphic Filtering, Edge Enhancement using 2-D IIR and FIR filters, Color Image Enhancement

#### UNIT IV IMAGE RESTORATION

Image Observation Models, Sources of Degradation, Inverse and Wiener Filtering, Geometric Mean Filter, Non-Linear Filters. Smoothing Splines and Interpolation, Constrained Least Squares Restoration.

#### UNIT V IMAGEDATA COMPRESSION AND IMAGE RECONSTRUCTION FROM PROJECTION

Image Data Rates, Pixels Coding, Predictive Techniques Transform Coding and Vector DPCM, Block Truncation Coding, Wavelet Transform Coding of Images, Color Image Coding. Random Transform

Total No. of Hrs: 45

#### TEXT BOOKS

- 1. Anil K. Jain, "Fundamentals of Digital Image Processing", PHI 1995.
- 2. Milan Sonka," Image Processing Analysis and Machine vision", Thomson Learning. 2nd Edition.
- 3. Alasdar Mc Andrew, "Introduction to digital image processing", Thomson Learning 2004.

#### **REFERENCES:**

- 1. M.A. Sid Ahmed, "Image Processing", McGraw Hill, Inc, 1995.
- 2. R. Gonzalaz and P.Wintz, "Digital Image Processing", Addition Wesley 2nd Ed, 1987.
- 3. William. K. Pratt, "Digital Image Processing", Wiley Inter science, 2nd Ed, 1991.

#### 9 Hrs

#### TION

#### 9Hrs

#### 9 Hrs Karhune

9 Hrs



(Decl. U/S 3 of the UGC Act 1956) (Decl. U/s. 3 of UGC Act 1956)

#### DEPARTMENT OF ELECTRONICS AND COMMUNICATION ENGINEERING

## BEC13E03RADAR AND NAVIGATIONAL AIDS3003

#### **OBJECTIVES**

- > To derive and discuss the Range equation and the nature of detection.
- To apply Doppler principle to radars and hence detect moving targets, cluster, also to understand tracking radars
- > To refresh principles of antennas and propagation as related to radars, also study of transmitters and receivers.
- > To understand principles of navigation, in addition to approach and landing aids as related to navigation
- > To understand navigation of ships from shore to shore.

#### UNIT I RANGE AND EQUATION AND TYPES FO RADAR

Range Parameters, Pulsed Radars, Signal to Noise Ratio, Integration of Pluses Beam Parameters, System Losses and Propagation Effects MTI; CW and Pulse-Doppler Radar, Delay Lines Tracking Radar, Mono pulse, Sequential, Simultaneous, Conical Scan and Monopulse Trackers, Beacons,

#### UNIT II TRANSMITTER, RECEIVERS AND ANTENNAS

Klystron, Magnetron, TWT Amplifiers and Oscillators, Crossed Fields Devices, Parabolic Cassegrainian, Coefficient, Squares Antennas, Radomes, Feeds, Receivers, Performance Figures, Displays Scope and PPI Duplexers.

#### UNIT III DETECTION OF RADAR SIGNALS IN NOISE

MF, Correlation Detection, Detector Characteristics, Automatic Detection, CFAR Receiver, Pulse Compression and Classification of Targets with Radar.

#### UNIT IV PROPAGATION OF RADAR WAVES AND CLUTTER

Plane Earth and Spherical Earth Problem, Refraction and Diffraction, GTD Analyzers, Surface and Sea Clutter, Detection of Targets, Effects of Weather on Radar.

#### UNIT V RADAR TOPICS AND NAVIGATIONAL AIDS

Synthetic Aperture, Over the Horizon Radar, ARSR, ASR, Bistatic and Monostatic Radars, LORAN, ILS, GCA, Direction Finder, VOR Concepts, Airborne Doppler Navigation.

#### Total No. of Hrs: 45

#### **TEXT BOOKS:**

- 1. M.I. Skoinik "Introduction to Radar Systems:, McGraw Hill 1981.
- 2. N.S.Nagaraja, *Elements of Electronic Navigation Systems*, 2nd Edition, TMH, 2000.

#### **REFERENCES:**

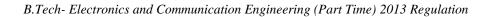
- 1. F.E. Terman, "Electronics and Radio Engineering" McGraw Hill Nagaraja "Electronic Navigation"
- 2. Peyton Z. Peebles:, "Radar Principles", Johnwiley, 2004
- 3. J.C Toomay, " Principles of Radar", 2nd Edition PHI, 2004

#### 9 Hrs

9 Hrs

9 Hrs

# 9 Hrs



## Dr.M.G.R. **EDUCATIONAL AND RESEARCH INSTITUTE** UNIVERSITY (Decl. U/S 3 of the UGC Act 1956) (Decl. U/s. 3 of UGC Act 1956)

#### DEPARTMENT OF ELECTRONICS AND COMMUNICATION ENGINEERING

3

0

0

3

**OBJECTIVES**  $\geq$ Overview of satellite systems in relation to other terrestrial systems. Study of satellite orbits and launching.  $\geq$ Study of earth segment and space segment components  $\geq$ Study of satellite access by various users. Study of DTH and compression standards. **UNIT I ELEMENTS OF ORBITAL MECHANICS:** 9 Hrs Equation, Orbital Elements, Orbital Perturbation; Tracking and Orbital Determination, Orbital Correction / Control. **ELEMENT FO COMMUNICATION SATELLITE DESIGN:** Space Environment, Spacecraft Configuration, Spacecraft Subsystem, Payload, Reliability Consideration -Spacecraft Integration and Testing. UNIT II MULTIPLE ACCESS TECHNIQUES: 9 Hrs FDM - FM - FDMA, TDMA, SSMA / CDMA, RANDOM MULTIPLE Access Techniques; Packet Switching and

#### UNIT III SATELLITE LINK DESIGN

Types of System: BSS, Performance Requirements and Standards for Telephony, TV and DATA. Performance Impairments; Noise, Interference, Inter modulation. Design of Typical Satellite Links.

#### **UNIT IV DOMESTIC SATELLITE SYSTEMS:**

The INSAT System, International System: INTELSAT, IMMARSAT, Satellite Based Personal Communication LEO, ICO, GEO Systems.

#### UNIT V EARTH STATION DESIGN

Earth Station Configuration, Site Selection, Antenna and Tracking Systems, Receiver and Transmitter Subsystems, Terminal Equipment: Telephone / Video Interface, Rearward Links, Miscellaneous Facilities Like Echo Suppressor, FM Digitizers, Ground Station Measurements, Elements of Frequency Co-ordination and Control. VSAT Networks and Terminals - Satellite Broadcasting, Satellite TV Systems.

#### TEXT BOOKS:

- 1. T. Pratt and C.W. Bostian, "Satellite Communication" John Wiley & Son, 1986.
- 2. A. Abdul Namith, "Satellite Communication"-Lakshmi Publications.

#### **REFERENCES:**

- 1. B.N. Agarwal, "Design of Geosynchronous Spacecraft" prentice Hall, 1986.
- 2. D. Roddy, "Satellite Communication" Prentice Hall, 1989.
- 3. M. Richharia : Satellite Communication Systems Design Principles Macmillan Press Ltd. Second Edition 2003.

#### 9 Hrs

#### 9 Hrs

#### Total No. of Hrs: 45



**BEC13E04** 

## 9 Hrs

Packet Satellite Networks Satellite on Board Processing and Switching.

SATELLITE COMMUNICATION



(Decl. U/S 3 of the UGC Act 1956) (Decl. U/s. 3 of UGC Act 1956)

DEPARTMENT OF ELECTRONICS AND COMMUNICATION ENGINEERING

BEC13E05	PATTERN RECOGNITION	3	0	0	3
> To l	ES earn the different techniques of pattern recognition and training. earn various rules available in decision making. dy the different approaches of pattern classification and application in FUNDAMENTALS OF PATTERN RECOGNITION	1 clinic	al diagn	osis.	9 Hrs
Basic Concep	ts of Pattern Recognition - Decision Theoretic Algorithms - Structure	al Patte	rn Reco	gnition.	
<b>UNIT-II</b> Artificial Net	INTRODUCTORY NEURAL NETWORKS Iral Network Structures - Supervised Training via Error back Propag	gation:	Derivati	ons.	9Hrs
UNIT-III	ADVANCED FUNDAMENTALS OF NEURAL NETWORKS				9 Hrs
Acceleration and Stabilization of Supervised Gradient Training of MLPs - Advances in Network Algorithms for Classification and Recongnition - Recurrent Neural Networks.					
UNIT-IV	NEURAL, FEATURE, AND DATA ENGINEERING				9 Hrs
Neural Engin	eering and Testing of FANNs - Feature and Data Engineering.				
UNIT-V	TESTING AND APPLICATIONS				9 Hrs
Some Compa	arative Studies of Forward Artificial Neural Networks - Pattern Reco	gnition	Applica	tions in	Texture
Classification	n & Recognition - Speech Recognition - Neural Processing of Digital	Image	s – Cha	racter R	ecognition.

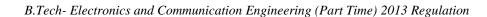
#### **TEXT BOOKS:**

#### **TOTAL NO. OF HRS: 45**

- 1. CARAL G. LOONEY," Pattern Recognition Using Neural Networks Theory and Algorithms for Engineering and Scientists" - New York Oxford University Press 1997.
- Earl Gose, Richard Johnsonbaugh, Steve Jost, "Pattern Recognition and Image Analysis", Prentice Hall of 2. India Pvt. Ltd., New Delhi, 1999.

#### **REFERENCES:**

- P. A. Devijver and J. Kittler, "Pattern Recognition", Prentice-Hall International, Englewood Cliffs, NJ, 1. 1980.
- 2. William Gibson, Pattern Recognition, science fiction, 2003



## Dr.M.G.R. EDUCATIONAL AND RESEARCH INSTITUTE UNIVERSITY (Decl. U/S 3 of the UGC Act 1956) (Decl. U/s. 3 of UGC Act 1956) DEPARTMENT OF ELECTRONICS AND COMMUNICATION ENGINEERING

#### **BEE13E31** ELECTROMAGNETIC INTERFERENCE AND COMPATIBILITY IN SYSTEM DESIGN 3 0 0 3

#### **OBJECTIVES**

STRIVE TO EXCEL

- To understand EMI Sources, EMI problems and their solution methods in PCB level / Subsystem and  $\geq$ system level design.
- To measure the emission. immunity level from different systems to couple with the prescribed EMC  $\geq$ standards

#### UNIT I EMI ENVIRONMENT

Sources of EMI, Conducted and Radiated EMI, Transient EMI, EMI-EMC Definitions and Units of Parameters. Units of Specification, Civilian Standards Military Standards.

#### UNIT II EMI COUPLING PRINCIPLES

Conducted, Radiated and Transient Coupling, Common Impedance Ground Coupling, Radiated Common Mode and Ground Loop Coupling, and Radiated Differential Mode Coupling, Near Field Cable to Cable Coupling, Power Mains and Power Supply Coupling.

#### **UNIT III EMI MEASUREMENTS**

EMI Test Instruments Systems. EMI Test, EMI Shielded Chamber, Open Area Test Site, TEM Cell Antennas, Conductors Sensors / Injectors / Couplers. Military Test Method and Procedures, Calibration Procedures.

#### UNIT IV EMICONTROL TECHINOUES

Shielding, Filtering, Grounding, Bonding, Isolation Transformer, Transient Suppressors, Cable Routing, Signal Control, Component Selection and Mounting.

#### **UNIT V EMI DESIGN OF PCBs**

PCB Traces Cross Talk, Impedance Control, Power Distribution Decoupling, Zoning Motherboard Design and Propagation Delay Performance Models.

#### Total No. of Hrs: 45

#### **TEXT BOOKS:**

- 1. V.P. Kodali, "Engineering EMC Principles, Measurements and Technologies", IEEE Press, 1996.
- 2. Clayton R. Paul Introduction to Electromagnetic compatibility Wiley & Sons 1992

#### **REFERENCES:**

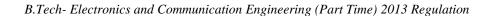
- Bernhard Keiser." Principles of Electromagnetic Compatibility", Artech House, #rd Ed, 1986. 1.
- 2. Henry W. Ott, "Noise Reduction Techniques in Electronic Systems", John Wiley and Sons, Newyork, 1988.

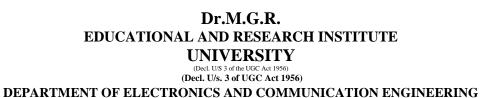
9 Hrs

## 9 Hrs

## 9 Hrs

## 9 Hrs





#### NEURAL NETWORKS AND ITS APPLICATIONS **BEC13E06** 3 0 0 3 **OBJECTIVES** > To study the various neural network algorithms and its application in pattern recognition.

Neuro – Physiology – General Processing Element – ADALINE – LMS Learning Rule – MADALINE – Perception Networks

#### UNIT II BPN AND BAM

STRIVE TO EXCEL

Back Propagation Network - Updating of Output and Hidden Layer Weights - Application of BPN - Associative Memory - Bi-Directional Associative Memory - Hop Field Memory - Traveling Sales Man Problem

#### UNIT III SIMULATED ANNEALING AND CPN

UNIT I INTRODUCTION TO ARTIFICIAL NEURAL NETWORKS

Annealing, Boltzmann Machine - Learning - Application - Counter Propagation Network - Architecture - Training – Application.

#### UNIT IV SOM AND ART

Self-Organizing Map - Learning Algorithm - Feature Map Classifier - Applications - Architecture of Adaptive Resonance Theory - Pattern Matching in ART Network. Neocognitron: Architecture of Neocognitron - Data Processing and Performance of Architecture of Spacio - Temporal Networks for Speech Recognition

#### UNIT V CASE STUDY:

Implementation of BPN Algorithm in a Computer Language- Application of Neural Networks for Pattern Recognition, Data Comparison - Hop Field Networks for an n-bit A/D Converter

#### **TEXT BOOKS:**

- 1. Hagan, "Neural Networks Design", Thomson Learning.
- 2. J.A. Freeman and B.M. Skapura, "Neural Networks, Algorithms Applications and Programming Techniques", Addison-Wesley, 1990.

#### **REFERENCES:**

- 1. Laurence Fausett, "Fundamentals of Neural Networks: Architecture, Algorithms and Applications", Prentice Hall, 1994.
- 2. Simon Haykin, "Neural Networks and Learning Machines" -3/E Pearson/ Prentice Hall 2009

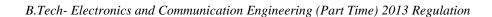
9 Hrs

#### 9 Hrs

#### 9 Hrs

Total No. of Hrs: 45

## 9 Hrs



#### Dr.M.G.R. EDUCATIONAL AND RESEARCH INSTITUTE UNIVERSITY (Decl. U/S. 3 of the UGC Act 1956) (Decl. U/S. 3 of UGC Act 1956)

#### DEPARTMENT OF ELECTRONICS AND COMMUNICATION ENGINEERING

BEC13E07 OBJECTIVES	<b>DEVICE MODELING</b>	3	0	0	3
• To understand	passive devices and structures the integrated BJT and MOS devices <b>D PASSIVE DEVICES:</b>				9 Hrs
Types and Structures of Structure.	Resistors and Capacitors in Monolithic Techno	ology – Depen	dence of	Model P	arameters on
UNIT II INTEGRATE	D DIODES:				9 Hrs
Junction and Schottky E	Diodes in Monolithic Technologies – Static and	Dynamic Beha	avior – S	mall and	Large Signal

Junction and Schottky Diodes in Monolithic Technologies – Static and Dynamic Behavior – Small and Large Signal Models – SPICE Models.

#### UNIT III INTEGRATED BIPOLAR TRANSISTOR:

Types and Structures in Monolithic Technologies – Basic Model (EberMoll\_-Cunmel – Poon Model – Dynamic Model, Parasitic Effects – SPICE Model –Parameter Extraction.

#### UNIT IV INTEGRATED MOS TRANSISTOR:

n-MOS and p-MOS Transistor – Threshold Voltage – Threshold Voltage Equations – MOS Device Equations – Basic DC Equations Second Order Effects – MOS Models Small Signal AC Characteristics – MOSFET SPICE Model Level 1,2,3 and 4

#### UNIT V SPICE MODELLING

Advanced Concepts in Large Signal & Low Signal Modeling

## **TEXT BOOKS:**

- 1. Daniel Foty, "MOSFET *Modeling with Spice*" prentice hall, 1997.
- 2. NeilWeste and Kamran Eshranghian "Principles of CMOS VLSI Design, A System Perspective", "Addition Wesley, 1993.

#### **REFERENCES:**

STRIVE TO EXCEL

- 1. Jacob Millman & Arvin Millman, "Micro Electronics", McGraw Hill (Second Edi) 1987.
- 2. M. Satyagi, John Wiley "Introduction to Semi-conductor materials and devices", New Edition

9 Hrs

Total No. of Hrs: 45.

9 Hrs



(Decl. U/S 3 of the UGC Act 1956) (Decl. U/s. 3 of UGC Act 1956)

#### DEPARTMENT OF ELECTRONICS AND COMMUNICATION ENGINEERING

# BCS13E46 REAL TIME OPERATING SYSTEMS 3 0 0 3 OBJECTIVES • Review of elements and fundamentals of Systems. •</t

Introduction, Characteristics of embedded systems and challenges in system design –design issues in embedded realtime systems, critical performance issues in embedded real-time systems.

## UNIT - II SURVEY OF SOFTWARE ARCHITECTURES

Round -robin, round-robin with interrupts, queues. Function- scheduling architecture, real time operating system architecture, scheduling architecture.

#### UNIT- III ELEMENTS OF REAL TIME OPERATING SYSTEMS 9 Hrs

Tasks & task states, tasks & data, semaphores & shares data, message queues, mailboxes and pipes, timer functions, events, memory management and interrupt routines in an RTOS environment.

#### UNIT -IV BASIC DESIGN USING REAL-TIME OPERATING SYSTEMS 9 Hrs

Principles, encapsulating semaphores & queues, hard real-time scheduling considerations, saving memory space, saving power.

## UNIT- V EMBEDDED TOOLS

Embedded software development tools- host and target machines, linker/locators for embedded software, getting embedded software into the target system. Debugging techniques- testing on host system, instruction set simulators, the assert, macro using laboratory tools.

#### TOTAL NO. OF HRS: 45

## **TEXT BOOKS:**

- 1. Wayne wolf, "Computers as Components- Principles of Embedded Computing Systems Design", academic press, 2001.
- 2. David E. Simon, "An Embedded Software Primer", Pearson education, 1999.

## **REFERENCES:**

- 1. Arnold s. Berger, "Embedded Systems Design- An Introduction To Processes, Tools & Techniques", CMP books, 2002.
- 2. Jean j. Labrosse, "Embedded Systems Building Blocks", CMP books, 2002.
- 3. Michael Barr, "Programming Embedded Systems In C And C++", O'Reilly, 1999.



#### B.Tech- Electronics and Communication Engineering (Part Time) 2013 Regulation

## Dr.M.G.R. EDUCATIONAL AND RESEARCH INSTITUTE UNIVERSITY (Decl. U/S 3 of the UGC Act 1956) (Decl. U/s. 3 of UGC Act 1956)

#### DEPARTMENT OF ELECTRONICS AND COMMUNICATION ENGINEERING

#### **BEC13E08** ADVANCED MICROPROCESSORS 3 0 Δ **OBJECTIVES**

- To introduce the concepts in internal programming model of Intel family of microprocessors.  $\triangleright$
- To introduce the programming techniques using MASM, DOS and BIOS function calls.  $\triangleright$
- To introduce the architecture programming and interfacing of 16 bit microcontrollers.  $\geq$
- > To introduce the concepts and architecture of RISC processor

#### **UNIT I THE INTEL X86 FAMILY**

The Intel X86 Family Architecture, 32 bit Processor Evolution Systems Connections and Timing, Instruction and Data Formats, Instruction set of X86 Processors, Addressing Modes.

#### **INTEL X86 ASSEMBLY LANGUAGE PROGRAM** UNIT II

Implementation of Strings, Procedures, Macros, BIOS and DOS Services using X86 Assembly Language Programming, Memory and I/O Interfacing, Analog Interfacing and Industrial Control.

#### SYSTEM DEVELOPMENT **UNIT III**

Microprocessors Based System Design, TMS 320 Series DSP Based Signal Processing, Microcontroller 8096, architecture, addressing mode and system design.

#### UNIT IV THE MOTOROLA MC 68000 FAMILY

The MC 68000 Architecture, CPU Registrars, Data Formats, Addressing Modes, Instruction Set and Assembler Directors, Memory Management Instruction and Data, Caches, Exception Processing.

#### UNIT V RISC PROCESSORS

RISC vs. CISC, RISC Properties and Evaluation, Advanced RISC Microprocessors, DEC ALPHA, The Power PC family. The SUN SPARC Family, The MIPS RX 100 Family, The Intel 860 Family. The Motorola M88000 Family, HP Precision Architecture.

#### **TEXT BOOKS:**

- 1. B.B. Bery, "The Intel Microprocessors 8086 / 8088, 80186 / 80188, 80286, 80386, 80486, PENTIUM, and PENTIUM Processors", Prentice Hall, 1997.
- K Udayakumar, B.S. Uma Shankar, "Advanced Microprocessors and IBM PC Assembly Language 2. Programming", Tata McGraw Hill, 1996.

#### **REFERENCES:**

- 1. Daniel Tabak, "Advanced Microprocessors", McGraw Hill, 1995.
- 2. Douglas V. Hall, "Microprocessors and Interfacing Programming Hardware", McGraw Hill, 1992.
- 3. W.A. Tribel & A. Singh, "The 68000 and 68020 Microprocessors Architecture, Software and Interfacing Techniques", Prentice hall of India, 1991
- 4. Rifiguzzaman, "Microprocessors Theory and Applications : Intel and Motorola", Prentice Hall, 1992.
- 5. Kenneth J. Ayala, "The 8051 Microcontroller, Architecture, Programming and Application", Penram International Publishing (India), 1996.
- John Peatman, "Design with Microcontrollers", McGraw Hill International, 1988. 6.

# Total No. of Hrs: 45

9 Hrs

3

# 9 Hrs

#### 9 Hrs

9 Hrs





#### Dr.M.G.R. EDUCATIONAL AND RESEARCH INSTITUTE UNIVERSITY (Decl. U/S 3 of the UGC Act 1956) (Decl. U/S. 3 of UGC Act 1956)

#### DEPARTMENT OF ELECTRONICS AND COMMUNICATION ENGINEERING

BEC13E09 OBJECTIVES	<b>BIO-SIGNAL PROCESSING</b>	3	0	0	3
> To introduce the con	cepts of spectrum in biosignal				

- To introduce adaptive filtering and wavelet detection in biosignal.
- To understand the biosignal classification and recognition

#### UNIT I SIGNAL, SYSTEM AND SPECTRUM

Characteristics of Some Dynamic Signals – Bio-Electric Signals, Impedance, Acoustic Signals, Mechanical Signals, Bio-Magnetic Signals Bio-Chemical Signals. Signal Conversion – Simple Signal Conversion Systems, Conversion Requirements for Bio-Medical Signals. Basics of Digital Filtering – FIR and IIR filters. Spectral Analysis – Power Spectral Densities Function, Cross Spectral Density and Co-Herence Function, Cepstral Analysis and Homomorphic Filtering. Estimation of Mean of Finite Time Signal

#### UNIT II TIME SERIES ANALYSIS AND SPECTRAL ESTIMATION 9 Hrs

Time Series Analysis – Linear Prediction Models, Process Order Estimation, Attic Representation, Non-Stationary Process, Adaptive Segmentation, Model Based ECG Simulator. Spectral Estimation – Blackman Tukey Method, Periodogram and Model Based Estimation.

#### UNIT III ADAPTIVE FILTERING AND WAVELET DETECTION

Filtering – LMS adaptive filter, adaptive noise canceling in ECG, improved adaptive filtering in FECG. Wavelet detection in ECG – Structural, features, matched filtering, adaptive wavelet detection, detection of overlapping wavelets.

#### UNIT IV BIOSIGNAL CLASSIFICATION AND RECOGITION

Signal classification and recognition – statistical signal classification, linear discriminate function, direct feature selection and ordering, Back propagation Neural network based classification.

#### UNIT V SELECTED TOPICS IN BIO-SIGNAL PROCESSING 8 Hrs

Application of wavelet transform on Bio-signal – TFR representation, ECG data compression, ECG characterization. Application of Chaos theory on Biomedical signals. Software implementation of signal processing algorithms on biomedical signals.

#### Total No. of Hrs: 45

#### **TEXT BOOKS:**

- 1. Vallaru Rao and Hayagiva Rao, "C++ Neural Networks and Fuzzy Logic", BPS Publication, New Delhi, 1996
- 2. Special topics on" *The Applications of Chaos Theory on Bio-Signal*", Journal of IEEE Engg. In Medicine and Biology Magazine, October, 1996.

#### **REFERENCES:**

- 1. Willies J Tompkins, "Bio-medical Digital Signal Processing" Prentice Hall, New Jersey, 1993.
- 2. Samuel D. Stearns Ruth A. David, "Signal Processing Algorithms using Fortran and C", Prentice Hall, New Jersey, 1993.

10 Hrs

9 Hrs



(Decl. U/S 3 of the UGC Act 1956) (Decl. U/s. 3 of UGC Act 1956)

#### DEPARTMENT OF ELECTRONICS AND COMMUNICATION ENGINEERING

**TELEVISION AND VIDEO ENGINEERING BEC13E10** 3 0 0 3

#### **OBJECTIVES**

- $\geq$ To study the analysis and synthesis of TV Pictures, Composite Video Signal, Receiver Picture Tubes and **Television Camera Tubes**
- To study the principles of Monochrome Television Transmitter and Receiver systems.
- $\geq$ To study the various Color Television systems with a greater emphasis on PAL system.
- $\triangleright$ To study the advanced topics in Television systems and Video Engineering.

#### UNIT I FUNDAMENTALS OF TELEVISION

Characteristics of Eye and Television Pictures - Resolution and Brightness Gradation. Theory of Scanning. Camera Tubes - Videocon and Silicon Diode Array Videocon. Monochrome Picture Tube, Composite.

#### MONOCHROME TELEVISION RECEIVER **UNIT II**

Transmission and Propagation of TV signal, TV Antenna, Receiver: VHF Tuners, Vision IF Subsystem, Inter Carrier Sound System, Video Amplifiers. Synchronous Separation AFC and Deflection Oscillators Frame and Line Deflection Circuits.

#### UNIT III COLOUR TELEVISION SYSTEMS

Color Characteristics - Color Cameras Color Picture Tubes, Color signal Generation and Encoding, NTSC, PAL and SECAM Systems.

#### UNIT IV **COLOUR TELEVISION RECEIVERS**

Block Diagram of PAL-D Receivers, Luminance Channel./ Chrominance amplifier, Color Burst Separation and Burst phase Discriminators. R, G. B Matrix and Drives.

#### SPECIAL TOPICS IN TELEVISION UNIT V

Digital Tuning Techniques, Remote Control. Introduction to Cable and Satellite Television. Video Tape Recorders. Videodisc system. Fundamental of Digital TV and High Definition Television.

#### **TEXT BOOKS:**

Gulati. R.R "Modern Television Practice, Principle of Technology and Servicing", New Age International 1. Pvt. Ltd., 2002.

2. R.R. Gulati "Monochrome and colour television", New age Internationl Publisher, 2003 **REFERENCES:** 

- Dhake A, M., "Television and Video Engineering", Tata McGraw Hill, 1995. 1.
- Grob.B. Herndon. C.E., "Basic Television and Video Systems", McGraw Hill 1999. 2.

## 9 Hrs

9 Hrs

# 9 Hrs

## 9 Hrs

## Total No. of Hrs: 45



(Decl. U/S 3 of the UGC Act 1956) (Decl. U/s. 3 of UGC Act 1956)

DEPARTMENT OF ELECTRONICS AND COMMUNICATION ENGINEERING

#### **BCS13E47**

#### **OPERATING SYSTEMS**

3 0 0 3

#### **OBJECTIVES**

- > To have an overview of different types of operating systems
- $\triangleright$ To know the components of an operating system.
- $\geq$ To have a thorough knowledge of process management
- To have a thorough knowledge of storage management  $\geq$
- To know the concepts of I/O and file system

#### UNIT I **INTRODUCTION**

Mainframe Systems - Desktop Systems - Multi Processor Systems - Distributed Systems - Cluster Systems - Real Time Systems-Hardware Protection-System Components-Handheld Systems-Operating System Services-System Calls-System Programs-System Structure-Visual Machines-System Design and Implementation.

#### UNIT II PROCESS MANAGEMENT

Process Concept-Process Scheduling-Operation on Process-Co-operating Processes- Inter Process Communication-Threads-Overview-Multithreading Models. CPU Scheduling-Basic Concepts-Scheduling Criteria-Scheduling Algorithms-Multiple-Processor Scheduling-Real Time Scheduling-Algorithm Evaluation

#### UNIT 111 SYNCHRONIZATION ANDDEADLOCKS

Process Synchronization-The Critical Section Problem-Synchronization Hardware-Semaphores-Classical Problems Of Synchronization-Deadlocks-System Model-Deadlock Characterization-Methods Of Handling Deadlocks-Deadlock Prevention-Deadlock Avoidance-Deadlock Detection-Recovery form Deadlock.

#### UNIT 1V **MEMORY MANAGEMENT:**

Background-Swapping-Contiguous Memory Allocations - Virtual Memory - Address Translation - Paging -Segmentation - Segmentation with Paging. - Static Paging Algorithm - Dynamic Paging Algorithm

#### UNIT V FILES AND SECONDARY STORAGE MANAGEMENT:

File Systems - File Concepts - Access Methods - Directory Structure - File System Mounting - File Sharing -Protection -

File System Structure - File System Implementation - Recovery - Disk Structure - Disk Scheduling - Disk Management

#### Total No. of Hrs: 45

#### **TEXT BOOKS:**

- 1. Silberschatz, Galvin, GAGNE "Operating System Concepts" John Wiley & Sons INC, 6th Edition, 2002
- 2. William Stallings, "Operating Systems", Prentice Hall of India, 1997.

#### **REFERENCES:**

- 1. D.M. Dhamdhere, "Operating Systems", Tata McGraw Hill, 2002
- 2. Charles Crowley, "Operating Systems: A Design Oriented Approach", Tata McGraw Hill 1999.
- 3. Andrew S. Tanenbaum, "Modern Operating Systems", Prentice Hall of India, 1995.
- 4. Harvey M. Deitel, "Operating Systems", Second Edition, Pearson Education Pvt. Ltd, 2002.

#### 9 Hrs

9 Hrs

9 Hrs

9 Hrs



(Decl. U/S 3 of the UGC Act 1956) (Decl. U/s. 3 of UGC Act 1956)

#### DEPARTMENT OF ELECTRONICS AND COMMUNICATION ENGINEERING

#### BEE13E32

#### POWER ELECTRONICS

3 0 0 3

#### **OBJECTIVES**

- > To study about power electronic circuits for voltage and current control and protection.
- To learn the switching characteristics of transistors and SCRs. Series and parallel functions of SCRs, Programmable triggering methods of SCR.
- > To learn controlled rectification AC supplies.
- > To study of converters and inverters.
- > To learn about motor control, charges, SMPS and UPS.

#### **UNIT-I POWER ELECTRONIC DEVICES**

Characteristics of Power Devices – Characteristics of SCR – Two Transistor Model of SCR, Characteristics of TRIAC, BJT, MOSFET, IGBT, GTO both Static and Switching Characteristics – Protection of Thyristors against Over Voltage – Over Current, dv/dt and di/dt.

#### UNIT-II TRIGGERING & COMMUTATION TECHNIQUES

Turn on Circuits for SCR – Triggering with Single Pulse & Train of Pulses – Triggering with Microprocessor – Different Techniques of Commutation – Natural and Forced Commutation – Series & Parallel Operations.

#### UNIT-III PHASE CONTROLLED CONVERTERS

Converters – Single Phase – Three Phase – Half Controlled and Fully Controlled Rectifiers with R, RL and RLE Loads – Waveforms of Load Voltage and Line Current – Harmonic Factor, Power Factor, Ripple Factor, Distortion Factor – Operation with Freewheeling Diode – Effect of Source Inductance – Dual Converter.

#### UNIT-IV INVERTERS & CHOPPERS

Voltage and Current Source Inverters, Resonant, Series Inverter – Basic Series Inverter, Modified, Improved – PWM Techniques – Single Phase AC Choppers with R and RL Load – Half Wave and Full Wave – DC Choppers – Various Classes of Operation – Buck, Boost and Buck – Boost Type Choppers – Merits and Applications.

#### UNIT-V AC VOLTAGE CONTROLLERS & INDUSTRAIL APPLICATIONS

Single-Phase and Three-Phase AC Voltage Controllers - Sequence Control of AC Voltage Regulators. Cycloconverters - Single-Phase and Three-Phase Cycloconverters, SMPS & UPS - Static Ompensators - HVDC Transmission System.

#### **TEXT BOOKS:**

- 1. Rashid, M.H., "Power Electronics Circuits Devices and Applications", Prentice Hall of India, 3<sup>rd</sup> Edition, 2004.
- 2. Singh.M.D and Kanchandani, "*Power Electronics*", Tata McGraw Hill & Hill publication Company Ltd, New Delhi, 2002.

#### **REFERENCES:**

- 1. Dubey, G.K., Doradia, S.R., Joshi, A. and Sinha, R.M., "*Thyristorised Power Controllers*", Wiley Eastern Limited, 1986.
- 2. Lander, W., "Power Electronics", McGraw Hill and Company, Third Edition, 1993.
- 3. P.S. Bimbhra, "*Power Electronics*", Khanna Publishers, 3<sup>rd</sup> Edition, 1999.

# 9 Hrs

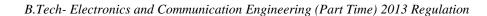
#### Total No. of Hum 45

#### Total No. of Hrs: 45

## 9 Hrs

9 Hrs

9Hrs



## Dr.M.G.R. EDUCATIONAL AND RESEARCH INSTITUTE UNIVERSITY (Decl. U/S 3 of the UGC Act 1956) (Decl. U/s. 3 of UGC Act 1956)

DEPARTMENT OF ELECTRONICS AND COMMUNICATION ENGINEERING

BIT13004	VISUAL PROGRAMMING	3	0	0	3
OBJECTIVES					

- To introduce the concepts of windows programming
- To introduce GUI programming using Microsoft Foundation Classes
- $\geq$ To enable the students to develop programs and simple applications using Visual C++

#### **UNIT I FORMS AND CONTROL**

Customizing a Form-Writing Simple Programs-Toolbox-Creating Controls-Name Property-Command Button-Access Keys-Image Controls-Text Boxes-Labels-Message Boxes-Grid-Editing Tools-Variables-Data Types-String -Numbers.

#### UNIT IIFUNCTIONS AND EVENTS

Displaying Information-Determinate Loops-Indeterminate Loops-Conditionals-Built-In Functions-Functions and Procedures- Lists-Arrays-Sorting and Searching-Records-Control Arrays-Combo Boxes-Grid Control-Projects with Multiple forms-Do Events and Sub Main-Error Trapping.

#### **UNIT III** MENUS AND MOUSE ACTIVITY

VB Objects-Dialogue Boxes-Common Controls-Menus-MDI Forms-Testing, Debugging and Optimization-Working with Graphics- Monitoring Mouse Activity-File Handling-File System Controls-File System Objects-COM/OLE-Automation-DLL Services-OLE Drag and Drop.

#### UNIT IV VISUAL C++ PROGRAMMING

Visual C++ Components - Developing Simple Applications - Microsoft Foundation Classes - Controls - Message Handling - Document View Architecture - Dialog Based Applications - Mouse and Keyboard Events - Reading and Writing Documents - SDI and MDI Environments - Splitter Windows and Multiple Views.

#### UNIT VADVANCED CONCEPTS

Concepts and Tools for Windows Application - Procedure Oriented Windows Applications - Windows Applications using the MFC - Application and Class Wizards - Getting Started with OLE - Getting Started with Active X Controls - COM and DHTML

#### **TEXT BOOKS:**

- 1. Gary Cornell-"Visual Basic 6 from the Ground Up"-Tata McGraw Hill, New Delhi, 1999
- 2. David Kruglirski J, "Inside Visual C++", Microsoft Press 1993.
- 3. CHRIS H.PAPPAS & WILLIAM H.MURRAY –"The Complete reference –Visual C++", Tata McGraw Hill, edition 1999, Chapter 1, 2,3,4,16-27 (IV & V unit)

#### **REFERENCES:**

- 1. Deitel & Deitel, T.R.Nieto, "Visual Basic 6, How to program", Prentice Hall of India, 1999.
- 2. Lars Klander, "Core visual C++6", Pearson Education Asia, 2000.
- 3. Gray J.Bronson, "*A first book of Visual C++*", Vikas Publishing House Thomson Learning) 2000.
- 4. Steven Holzner -- "Visual Basic 6 Programming Black Book" by Dream tech Press, edition 2000
- 5. Noel Jerke-"Visual Basic 6(The Complete Reference)"-Tata McGraw Hill, New Delhi1999.



#### Total No. of Hrs: 45

# 9 Hrs

## 9 Hrs

## 9 Hrs

# 9 Hrs



**BCS13E48** 

**OBJECTIVES** 

#### Dr.M.G.R. EDUCATIONAL AND RESEARCH INSTITUTE UNIVERSITY (Decl. U/S 3 of the UGC Act 1956) (Decl. U/S. 3 of UGC Act 1956) BTMENT OF ELECTRONICS AND COMMUNICATION ENCIN

DATABASE MANAGEMENT SYSTEMS

DEPARTMENT OF ELECTRONICS AND COMMUNICATION ENGINEERING

$\triangleright$	To learn the fundamentals of data models and to conceptualize and depict a database system using ER	
	diagram	

- > To make a study of SQL and relational database design
- > To understand the internal storage structures using different file and indexing techniques
- > To know the fundamental concepts of transaction processing- concurrency control techniques and recovery procedure

#### UNIT-I INTRODUCTION

Definition -Need for a DBMS-Use of DBMS- Advantages and Disadvantages of DBMS

Database and Database users- View of Data -Architecture-Data Models-Data Dictionary -Database Languages

#### UNIT II RELATIONAL APPROACH

Relational Model-Structure of a Relational Database-Relational Algebra- Tuple Relational Calculus-Domain Relational Calculus-SQL-Embedded SQL-Query Languages

#### UNIT III RELATIONAL DATABASE DESIGN

Relational Database Design-Integrity Constraint-Pitfalls and Design –Functional Dependency-Normalization-Entity Relationship Model-Storage and File Structure-Indexing and Hashing-Basic Concepts-B+ tree Index File-B+ tree Index File-Static Hashing –Dynamic Hashing.

#### UNIT IV OBJECT ORIENTED RELATIONAL DATABASE TECHNOLOGY 9 Hrs

Concepts for Object Oriented Data Model – Object Oriented Database Languages -Persistent Programming Language-Object Relational Databases. System Implementation techniques: Query Processing-Transaction Processing-Concurrency Control-Recovery System.

#### UNIT V ENHANCED DATA MODELS FOR ADVANCED APPLICATIONS

Database System Architecture- Client Server System-Centralized Systems-Parallel Systems-Distributed System-Distributed Databases.

#### TOTAL NO. OF HRS: 45

#### **TEXT BOOKS:**

- 1. Abraham Silberschatz, Henry F.korth, S.Sudharshan, "Database system concepts" 4th Edition, Tata McGraw-Hill, 1997
- 2. Ramez Elmasri, Shamkant B.Navathe, "Fundamentals of database systems", 4th edition Pearson Education-2002

#### **REFERENCES:**

- 1. C.J.Date, "An Introduction to Database systems", 7th Edition, Pearson Education, 1997.
- 2. Raghu Ramakrishnan, "Database Management Systems", WCB McGraw Hill, 1998.
- 3. Bipin C.Desai, "An Introduction to Database Systems", Galgotia publications, 2001

9 Hrs

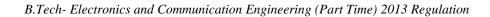
3

0

0 3

9 Hrs

9 Hrs



#### Dr.M.G.R. EDUCATIONAL AND RESEARCH INSTITUTE UNIVERSITY (Decl. U/S 3 of the UGC Act 1956) (Decl. U/s. 3 of UGC Act 1956)

DEPARTMENT OF ELECTRONICS AND COMMUNICATION ENGINEERING

#### BMG13E11TOTAL QUALITY MANAGEMENT3003

#### **OBJECTIVES**

> To understand the statistical approach for quality control.

> To create an awareness about the ISO and QS certification process and its need for the industries

#### UNIT-I

Introduction to Deming's Philosophy, Customer Satisfaction: Who is the Customer, Complaints, and Feedback. Employee Involvement.

#### UNIT-II

Continuous Process Improvement: IIT, Kan Ban, Cellular Manufacturing, Juran's Trilogy, PDSA, Kizan, Re – Engineering. Supplier Partnership. Performance Measures.

#### UNIT-III

Quality Systems – ISO 9000, Others.QFD, Quality by Design: Tools and Pitfalls Design of Expressions: Statistical Tests (F.T. Etc.) Orthogonal Design.

#### UNIT-IV

Taguchi and Quality Engineering: Loss Function, Orthogonal Arrays, Signal / Noise Parameter Design, Tolerance Design.Failure Mode Effect Analysis.

#### UNIT-V

ISO 14000 and 14001.Management tools: Forced Field Analysis, Nominal Group Techniques, Affinity Diagrams, Interrelationship Diagram, Tree Diagram, Matrix Diagram, Prioritization Matrix, Process Decision program charts, Activity Network Diagram.

#### **TEXT BOOKS:**

- 1. James R. Williams and Lindsey M., "The Management and Control of Quality", Thomson Press, SW, 2002.
- 2. Feighbaunn A.V.," Total Quality Management", McGraw Hill

#### **REFERENCES:**

- 1. Oakland, J.S." Total Quality Management ",Butterworth Heinemann Ltd.
- 2. Subbraj Ramaswamy, "Total Quality Management", Tata Mc. Graw Hill, 2005.

#### Total No. of Hrs: 45



## 9 Hrs

## 9 Hrs

9 Hrs

9 Hrs



(Decl. U/S 3 of the UGC Act 1956) (Decl. U/s. 3 of UGC Act 1956)

DEPARTMENT OF ELECTRONICS AND COMMUNICATION ENGINEERING

BEC13E11 CRYPTOGRAPHY AND NETWORK SECURITY 3 0

#### **OBJECTIVES**

> To study the various cryptographic algorithms, firewall and wireless network security concepts.

#### **UNIT -I INTRODUCTION ON SECURITY**

Security Goals, Types of Attacks: Passive attack, active attack, attacks on confidentiality, attacks on Integrity and availability. Security services and mechanisms, Techniques: Cryptography, Steganography, Revision on Mathematics for Cryptography.

#### UNIT- II SYMMETRIC & ASYMMETRIC KEY ALGORITHMS

Substitution Ciphers, Transposition Ciphers, Stream and Block Ciphers, Data Encryption Standards (DES), Advanced Encryption Standard (AES), RC4, principle of asymmetric key algorithms, RSA Cryptosystem

#### UNIT -III INTEGRITY, AUTHENTICATION AND KEY MANAGEMENT 9 Hrs

Message Integrity, Hash functions: SHA, Digital signatures: Digital signature standards. Authentication Entity Authentication: Biometrics, Key management Techniques. Introduction to Quantum Cryptography.

#### UNIT- IV NETWORK SECURITY, FIREWALLS AND WEB SECURITY

Introduction on Firewalls, Types of Firewalls, Firewall Configuration and Limitation of Firewall. IP Security Overview, IP security Architecture, authentication Header, Security payload, security associations, Key Management. Web security requirement, secure sockets layer, transport layer security, secure electronic transaction, dual signature

#### **UNIT- V WIRELESS NETWORK SECURITY**

Security Attack issues specific to Wireless systems: Worm hole, Tunneling, DoS.WEP for Wi-Fi network, Security for 4G networks: Secure Ad hoc Network, Secure Sensor Network

Total No of Hrs: 45

#### **REFERENCES:**

1. Behrouz A. Fourcuzan, "Cryptography and Network security" Tata McGraw-Hill, 2008

2. William Stallings," Cryptography and Network security: principles and practice", 2nd Edition, Prentice Hall of India, New Delhi, 2002

3. Atul Kahate, "Cryptography and Network security", 2nd Edition, Tata McGraw-Hill, 2008

4. R.K.Nichols and P.C. Lekkas, ""Wireless Security", Mc Graw-Hill Professional, New York, NY, USA, 2001

5. H. Yang et al., "Security in Mobile Ad Hoc Networks: Challenges and Solution", IEEE Wireless Communications, Feb. 2004.

6. Securing Ad Hoc Networks," IEEE Network Magazine", vol. 13, no. 6, pp. 24-30, December 1999.

#### 9 Hrs

9 Hrs

3

0

9 Hrs



(Decl. U/S 3 of the UGC Act 1956) (Decl. U/s. 3 of UGC Act 1956)

DEPARTMENT OF ELECTRONICS AND COMMUNICATION ENGINEERING

DISASTER MANAGEMENT

## OBJECTIVE

BMG13EXX

Disaster management refers to the policies, programs, administrative actions and operations undertaken to address a natural or man-made disaster through preparedness, mitigation, response and recovery.

#### UNIT-I INTRODUCTION TO DISASTERS:

Concepts, and definitions-Disaster, Hazard, Vulnerability, Resilience, Risks Disasters: Classification, Causes, Impacts -including social, economic, political, environmental, health, psychosocial, etc.)

#### **UNIT-II RISK MANAGEMENT**

Goals and objectives of ISDR Programme- Risk identification – Risk sharing – Disaster and development: Development plans and disaster management –Alternative to dominant approach –disaster-development linkages -Principle of risk partnership.

#### **UNIT-III RISK REDUCTION**

Trigger mechanism – constitution of trigger mechanism - risk reduction by education -disaster information network - risk reduction by public awareness Application of various technologies: Data bases - RDBMS - Management Information systems - Decision support system and other systems - Geographic information systems Remote sensing-an insight - contribution of remote sensing and GIS - Case study.

#### UNIT-IV INTER-RELATIONSHIPS BETWEEN DISASTERS AND DEVELOPMENT: 9 Hrs

Factors affecting Vulnerabilities, differential impacts, impact of Development projects such as dams, embankments, changes in Land-use etc. Climate Change Adaptation. Relevance of indigenous knowledge, appropriate technology and local resources financial arrangements – areas of improvement –disaster preparedness — emergency response.

#### UNIT-V DISASTER RISK MANAGEMENT IN INDIA

Hazard and Vulnerability profile of India Components of Disaster Relief: Water, Food, Sanitation, Shelter, and Health, Waste Management Institutional arrangements (Mitigation, Response and Preparedness, DM Act and Policy, Other related policies, plans, programmes and legislation)

#### **TEXT BOOKS:**

- 1. Pardeep Sahni, Madhavi Malalgoda and Ariyabandu, "Disaster risk reduction in South Asia", PHI
- 2. Amita sinvhal, "Understanding earthquake disasters" TMH, 2010.

#### **REFERENCES:**

1. Pardeep sahni, Alka Dhameja and Uma medury, "Disaster mitigation: Experiences and reflections".

#### 9 Hrs

9 Hrs

3003

#### 9 Hrs

#### 9 Hrs

## Total No. of Hours: 45